


H5

Video Wall Splicer



Specifications

Change History

Document Version	Release Date	Description
V1.13.0	2024-05-27	Added the description of the following card of the H_1xST 2110 input card.
V1.12.0	2024-01-31	 Added the descriptions of the following cards: H_1x12G SDI output card H_2xfiber input card Updated the specification of the H_2xRJ45 IP input card. Updated the appearances of the following cards: H_4xHDMI input card H_1xDP1.2 input card H_1xHDMI2.0+1xDP1.2 input card H_1xHDMI2.0 input card H_2xDP1.1 input card
V1.11.0	2024-01-10	 Added the description of the accompanied audio for the following cards. H_4xHDMI input card H_1xDP1.2 input card H_1xHDMI2.0+1xDP1.2 input card H_1xHDMI2.0 input card H_2xDP1.1 input card Added the description of 144Hz input/output for the following connectors HDMI, DP, DVI, OPT ports and Ethernet ports
V1.10.0	2023-08-18	Added the descriptions of the following cards: • H_4xHDBaseT input card • H_2xAudio input+2xAudio output card • H_4x3G-SDI output card • H_4xHDBaseT output card
V1.9.0	2023-03-06	Updated the appearance of the H_1xHDMI2.0+1xDP1.2 input card.
V1.8.0	2023-02-17	Added the description of the H_4xfiber sending card.
V1.7.0	2022-12-05	 Added the descriptions of the H_4xDVI output card, H_4xHDMI output card and H_1xHDMI2.0 output card. Updated the decoding capability description of the H_2xRJ45 IP input card.
V1.6.0	2022-04-30	 Added the section of Notes and Cautions. Updated the certifications. Added the description of the H_1xDP1.2 input card.
V1.5.0	2021-04-30	Added the description of the H_1xHDMI2.0 input card.

Introduction

The H5 is NovaStar's newest generation of video wall splicer, featuring excellent image quality and designed especially for fine-pitch LED screens. The H5 can work as splicing processors that integrate both video processing and video control capabilities, or work as pure splicing processors. The whole unit adopts a modular and plug-in design, and allows for flexible configuration and hot swapping of input and output cards. Thanks to excellent features and stable performance, the H5 can be widely used in a variety of applications, such as energy and power, judicial departments and prisons, military command, water conservancy and hydrology, meteorologic earthquake prediction,

enterprise management, metallurgy of steel, banking and finance, national defense, public security traffic management, exhibitions and presentations, production scheduling, radio and television, educational and scientific research, as well as stage rental applications.

Based on the powerful hardware FPGA system architecture, with a modular and plug-in design, the H5 features a stable and highly efficient pure hardware architecture, and provides a variety of connector modules for flexible and personalized configuration, allowing for easy maintenance and low failure rate. The H5 provides the industry-standard input connectors, including HDMI, DVI, DP, VGA, CVBS, SDI and IP, and supports 10-bit video source input and processing, as well as 4K high-definition inputs and outputs. The H5 also provides three kinds of LED 4K sending cards, allowing for the backup between the OPT ports and Ethernet ports as well as ultra-long distance transmission. Moreover, the H5 supports multi-screen and multi-layer management, input and output EDID management and monitoring, input source renaming, BKG and OSD settings and more, bringing you a rich image construction experience.

In addition, the H5 adopts the B/S architecture and supports cross-platform, cross-system access and control without the need to install an application program. On a Windows, Mac, iOS, Android or Linux platform, online collaboration of multiple users is supported and the Web page response speed is very fast, which greatly improves on-site setup efficiency. What's more, the H5 supports online firmware update, allowing for easy hardware update on a PC.

Certifications

CCC, CE, FCC, IC, KC, RCM, UKCA, UL, CB, NOM, CMIM

If the product does not have the relevant certifications required by the countries or regions where it is to be sold, please contact NovaStar to confirm or address the problem. Otherwise, the customer shall be responsible for the legal risks caused or NovaStar has the right to claim compensation.

Features

Modular and plug-in design, free combination at your will

- Three kinds of LED 4K sending cards
 - H_20xRJ45 sending card loads up to 13,000,000 pixels.
 - H_16xRJ45+2xfiber sending card loads up to 10,400,000 pixels and provides two OPT ports that copy the outputs on Ethernet ports.
 - H_4xfiber sending card loads up to 20,800,000 pixels and supports three working modes, including independent, copy and backup.
 - The three cards mentioned above cannot be used together to load the same screen.
- Multi-capacity configuration on a single card slot

Multi-screen management for centralized control

- Each screen can have its own output resolution.
- Output mosaic

Adopts the frame synchronization technology, which ensures all the output connectors output the image synchronously, and the image is complete and played smoothly, without any stuck, frame loss, tearing or piecing.

• Irregular screen configuration

Diverse display possibilities for flexible configuration

- 4x 2K×1K@60Hz
- 2x 4K×1K@60Hz
- 1x 4Kx2K@60Hz
- Simple screen configuration using a single card and connector
- Online status monitoring of all input and output cards
- Hot-swappable input and output cards
- H_2xRJ45 IP input card supports up to 512 IP camera inputs and input mosaic.
- Auto decryption of HDCP-encrypted sources
- Decimal frame rates supported
- HDR10 and HLG processing

Supports irregular rectangle mosaic without any limitations.

- Input source grouping management
- Eye saver mode Display the image in a warmer but less bright way to relieve eye strain.
- LCD bezel compensation

Multi-layer display

A single card supports 16x 2K layers, 8x DL layers or 4x 4K layers.

All layers support cross-connector output and the layer quantity is not reduced for crossconnector output.

High-definition scrolling text

Customize the scrolling text content, such as slogans or notification messages, and set the text style, scrolling direction and speed.

Up to 2,000 presets

Fade effect and seamless switching supported, less than 60ms preset switching duration

Scheduled playback of preset playlist

Set whether to add the presets to playlist, which is ideal for monitoring, exhibitions, presentations, and other applications.

- OSD settings on a single screen and adjustable OSD transparency
- BKG settings

BKG images do not occupy the layer resources.

The max. width and height of a BKG image is up to 15K and 8K respectively.

Web-page control, easy, friendly and convenient

Web control

Real-time response and 1000M/100M selfadaptive network control, allowing for multi-user collaboration

Status monitoring and redundant power supply for better stability and reliability

- Self-test for fault detection
- Auto monitoring and alarms

Supports hardware monitoring, such as fan rotation speed, module temperature and voltage, running status, and sends fault alarms if necessary.

- Channel logo management
 Set a text or image logo for identifying the input source.
- Input source cropping and renaming after cropping

Crop any input source image and form a new input source after cropping.

- HDR and 10-bit video processing, allowing for a more exquisite and clear image
- Color adjustment

Output connector color and screen color adjustable, including the brightness, contrast, saturation, hue and Gamma

- XR scenario control
 - 3D function Work with NovaStar's 3D emitter – EMT200 to enjoy the 3D visual effect.
- Low latency

Reduce the latency from the input source to the receiving card to as low as 1 frame.

- Monitoring of inputs and outputs on Web page
- Firmware update on Web page
- Ark Visualized Management and Control
 Platform app control on pad device
- Supports an optional power supply for higher system reliability.
- Backup design
 - Backup between devices
 - Backup between LED 4K sending cards

Appearance

Front Panel



*The picture shown is for illustration purpose only. Actual product may vary due to product enhancement.

Notes:

- This product can only be placed horizontally. Do not mount vertically or upside-down.
- The product can be mounted in a standard 19-inch rack capable of withstanding at least four times the total weight of the mounted equipment. Eight M5 screws should be used to fix the product.

Name	Description
LCD screen	Touchscreen displays the menus, submenus and messages, as well as device status and monitoring information, and allows you to perform all the operations at your fingertips.

Rear Panel



*The picture shown is for illustration purpose only. Actual product may vary due to product enhancement.

Notes:

- The silkscreen marking "I-x" indicates the slot is dedicated to the input card. "I" stands for input and "x" stands for the slot number. For example, "I-1" indicates this slot is the 1st input slot and for installing an input card only.
- The silkscreen marking "O-x" indicates the slot is dedicated to the output card. "O" stands for output and "x" stands for the slot number. For example, "O-10" indicates this slot is the 10th output slot and for installing an output card only.
- The silkscreen marking "MVR" indicates the slot is dedicated to the preview card only.

Input Card	
H_4xDVI input card	
	Support for single link and dual link input modes, 10-bit input source and 144Hz input
	HDCP 1.4 compliant
	Does not support interlaced signal input.
	Single link mode:
	 Four DVI connectors are all used for input.
	 Each connector supports the maximum resolution of 2048×1152@60Hz and the minimum resolution of 800×600@60Hz.
	 Custom resolutions:
	Max. width: 2560 pixels (2560×983@60Hz)
	Max. height: 2560 pixels (884×2560@60Hz)
	• Dual link mode:
	 Connectors 2 and 4 are used for input, and connectors 1 and 3 are unavailable.
	 Each connector supports the maximum resolution of 3840×1080@60Hz and the minimum resolution of 800×600@60Hz.
	 Custom resolutions:
	Max. width: 3840 pixels (3840×1202@60Hz)
	Max. height: 3840 pixels (1092×3840@60Hz)
	Status LEDs:
	On: The input source is accessed normally.
	Off: No input source is accessed or the input source is abnormal.
	Specifications:
	• Weight: 550 g
	 Dimensions: 193 mm × 247.12 mm × 21.15 mm
	Power consumption: 9.4 W
H_4xHDMI input card	IN 1 0 2 0 3 0 8 4 0 IN 1 0 2 0 3 0 8 4 0 0 0 1.4 HDMI 1.3 8 4 0 0 0 1.4 0
	Support for 10-bit input source, accompanied audio and 144Hz input
	Does not support interlaced signal input.
	For HDMI 1.3 inputs:
	• Four connectors are all used for input.
	 Each connector supports the maximum resolution of 2048×1152@60Hz, and the minimum resolution of 800×600@60Hz.
	Custom resolutions:
	Max. width: 2560 pixels (2560×983@60Hz)

	Max. height: 2560 pixels (884×2560@60Hz)
	HDCP 1.4 compliant
	For HDMI 1.4 inputs:
	 Two HDMI 1.4 connectors are used for input, but two HDMI 1.3 connectors are unavailable.
	• Each connector supports the maximum resolution of 3840×1080@60Hz.
	Custom resolutions:
	Max. width: 3840 pixels (3840×1202@60Hz)
	Max. height: 3840 pixels (1092×3840@60Hz)
	HDCP 1.4 compliant
	Status LEDs:
	 On: The input source is accessed normally.
	 Off: No input source is accessed or the input source is abnormal.
	Specifications:
	● Weight: 550 g
	 Dimensions: 193 mm × 247.12 mm × 21.15 mm
	 Power consumption: 9.3 W
H_1xHDMI2.0+1xDP1.2 input card	
	Only one connector can be used each time.
	Set to use which connector on the Web page. The default option is HDMI 2.0 connector.
	Support for accompanied audio and 144Hz input
	Does not support interlaced signal input.
	• 1x HDMI 2.0
	 Backward compatible with HDMI 1.4 and HDMI 1.3
	 Supports the maximum resolution of 3840×2160@60Hz.
	 HDCP 2.2 compliant
	 Custom resolutions:
	Max. width: 4092 pixels (4092×2263@60Hz)
	Max. height: 4095 pixels (2188×4095@60Hz)
	• 1x DP 1.2
	 Backward compatible with DP 1.1
	 Supports the maximum resolution of 4096×2160@60Hz or 8192×1080@60Hz.
	 HDCP 2.2 compliant
	 Custom resolutions:
	Max. width: 8192 pixels (8192×1152@60Hz)
	Max. height: 4095 pixels (2188×4095@60Hz)
	Status LEDs:
	 On: The input source is accessed normally.
	 Off: No input source is accessed or the input source is abnormal.
	Specifications:
	• Weight: 550 g
	 Weight: 550 g Dimensions: 193 mm × 247.12 mm × 21.15 mm

	Power consumption: 9.6 W
H_2xRJ45 IP input card	IN 1 2 IIIIII
	2x RJ45 Gigabit Ethernet ports
	Support for interlaced signal input
	 Supported protocols: RTSP, GB28181 and ONVIF
	 Supported coding formats for IPC videos: H.264 and H.265
	Supports decoding of video streaming provided by the encoder.
	 Supports decoding of unicast video streaming.
	 Supports decoding of 8-bit H.264/H.265 YUV420 videos of I-frames and P- frames.
	Single card decoding capability:
	– 4x 4Kx2K
	– 8x 4K×1K
	- 16x 2K×1K
	- 64x D1
	DHCP compliant
	Specifications:
	• Weight: 550 g
	• Dimensions: 193 mm × 247.12 mm × 21.15 mm
	Power consumption: 11.5 W
H_4x3G SDI input card	
	4x 3G-SDI
	Backward compatible with HD-SDI and SD-SDI
	• Supports ST-424 (3G), ST-292 (HD) and SMPTE 259 SD.
	• Each connector supports the maximum resolution of 1920×1080@60Hz.
	Supports 1080i/576i/480i de-interlacing processing.
	Status LEDs:
	On: The input source is accessed normally.
	Off: No input source is accessed or the input source is abnormal.
	Specifications:
	• Weight: 550 g
	• Dimensions: 193 mm × 247.12 mm × 21.15 mm
	Power consumption: 12.6 W
H_2xCVBS+2xVGA input card	$ \begin{array}{c c} $
	2x VGA
	 Each connector supports the maximum resolution of 1920×1200@60Hz.
	2x CVBS
	Supports PAL and NTSC.
	Status LEDs:
	 On: The input source is accessed normally. Off: No input source is accessed or the input source is abnormal.
	Off: No input source is accessed or the input source is abnormal.

	Specifications:
	• Weight: 550 g
	 Dimensions: 193 mm × 247.12 mm × 21.15 mm Dimensions: 0.0 W
	Power consumption: 9.3 W
H_4xVGA input card	
	4x VGA
	• Each connector supports the maximum resolution of 1920×1200@60Hz.
	Status LEDs:
	On: The input source is accessed normally.
	Off: No input source is accessed or the input source is abnormal.
	Specifications:
	• Weight: 550 g
	 Dimensions: 193 mm × 247.12 mm × 21.15 mm Power consumption: 16.2 W
H_2xDP1.1 input card	□N P DP 1. 1 DP 1. 1 DP 1. 1 DP 1. 1
	2x DP1.1
	 Each connector supports the maximum resolution of 3840×1080@60Hz or 3840×2160@30Hz.
	Custom resolutions:
	 Max. width: 3840 pixels (3840×1202@60Hz)
	 Max. height: 3840 pixels (1092×3840@60Hz)
	Supports 8-bit and 10-bit inputs.
	HDCP 1.3 compliant
	Supports accompanied audio.
	Supports 144Hz input.
	 Does not support interlaced signal input.
	Status LEDs:
	On: The input source is accessed normally.
	 Off: No input source is accessed or the input source is abnormal.
	Specifications:
	• Weight: 550 g
	• Dimensions: 193 mm × 247.12 mm × 21.15 mm
	Power consumption: 11.5 W
H_1xDP1.2 input card	
	1x DP 1.2
	Backward compatible with DP 1.1
	 Each connector supports the maximum resolution of 4096×2160@60Hz or 8192×1080@60Hz.
	Custom resolutions:
	 Max. width: 8192 pixels (8192×1156@60Hz)

	 Max. height: 4095 pixels (2188×4095@60Hz)
	HDCP 2.2 compliant.
	Supports accompanied audio.
	Supports 144Hz input.
	Status LEDs:
	 On: The input source is accessed normally.
	 Off: No input source is accessed or the input source is abnormal.
	Specifications:
	• Weight: 550 g
	 Dimensions: 193 mm × 247.12 mm × 21.15 mm Davias consumption: 0.414/
	Power consumption: 9.4 W
H_1x12G SDI input card	
	• 1x 12G-SDI IN
	 Backward compatible with 6G-SDI, 3G-SDI, HD-SDI and SD-SDI
	 Supports ST-2082-1 (12G), ST-2081-1 (6G), ST-424 (3G), ST-292 (HD) and SMPTE 259 SD.
	 Each connector supports the maximum resolution of 4096×2160@60Hz.
	 Supports 1080i/576i/480i de-interlacing processing.
	 Does not support input resolution and bit depth settings.
	• 1x 12G-SDI LOOP
	Loop out the 12G-SDI signal.
	Status LEDs:
	 On: The input or loop output is connected normally.
	 Off: No input or loop output is connected or the input or loop output is abnormal.
	Specifications:
	• Weight: 550 g
	 Dimensions: 193 mm × 247.12 mm × 21.15 mm
	Power consumption: 12 W
H_1xHDMI2.0 input card	
	1x HDMI 2.0
	 Backward compatible with HDMI 1.4 and HDMI 1.3
	• Each connector supports the maximum resolution of 3840×2160@60Hz.
	HDCP 2.2 compliant.
	Supports accompanied audio.
	Supports 144Hz input.
	Custom resolutions:
	 Max. width: 4092 pixels (4092×2263@60Hz)
	 Max. height: 4095 pixels (2188×4095@60Hz)
	Status LEDs:
	 On: The input source is accessed normally.
	 Off: No input source is accessed or the input source is abnormal.
	Specifications:
	• Weight: 550 g

	 Dimensions: 193 mm × 247.12 mm × 21.15 mm Power consumption: 9.3 W
H_2xAudio input+2xAudio output card	$ \begin{array}{ c c c c c c c c c c c c c c c c c c c$
	Single channel: 4x phoenix audio inputs, 4x phoenix audio outputs
	Dual channel: 2x phoenix audio inputs, 2x phoenix audio outputs
	 Audio sampling rate: 48 kHz
	 When the single channel balanced audio is used as the audio source, both the input and output audio channels are four.
	• When the dual channel balanced audio is used as the audio source, both the input and output channels will be halved.
	 Output the accompanied audio of the video input connector and the audio of the audio input card.
	 Output volume adjustment and one-click mute function supported
	 Switching between the single channel and dual channel
	Audio output delay supported
	Specifications:
	• Weight: 550 g
	 Dimensions: 193 mm × 247.12 mm × 21.15 mm Device consumption: 6.10/
	Power consumption: 6 W Note:
	If you want to output the accompained audio, please select the layer opened by the input card with the silkscreen marking \P .
H_4xHDBaseT input card	HDBaseT HDBaseT HDBaseT HDBaseT
	4x RJ45 Gigabit Ethernet ports
	Support for single link and dual link input modes, and accompanied audio
	Single link input:
	 Four connectors are all available for input.
	 Each connector supports the maximum resolution of 1920×1080@60Hz. Custom resolution:
	Max. width: 2560 pixels (2560×983@60Hz)
	Max. height: 2560 pixels (884×2560@60Hz)
	 HDCP 1.4 compliant
	Dual link input:
	 Connector 2 and 4 are available for input.
	 Each connector supports the maximum resolution of 3840×2160@30Hz. Custom resolution:
	Max. width: 3840 pixels (3840×1202@60Hz)
	Max. height: 3840 pixels (1092×3840@60Hz)
	 HDCP 1.4 compliant
	Status LEDs:
	Green: Indicating the input source access status
	 On: The input source is accessed normally.
	 Off: No input source is accessed.

	Yellow: Indicating the input source status
	 On: The input source is normal.
	 Off: The input source has no signal or the input source is abnormal.
	 Flashing: The connector is in communication.
	Specifications:
	• Weight: 500 g
	 Dimensions: 193 mm × 247.12 mm × 21.15 mm
	Power consumption: 39 W
H_2xfiber input card	IN 1 0 2 3 4 0 0 0 0 0 0 0 0 0 0 0 0 0 0 0 0 0 0
	4x 10G OPT ports
	 OPT 1 and OPT 2 are used for primary inputs.
	• OPT 3 serves as the backup of OPT 1, while OPT 4 serves as the backup of OPT 2.
	The input source specifications of the backup port and the primary one must be the same.
	 Each connector supports the maximum resolution of 4096x2160@30Hz.
	 Each connector supports up to 2x SL inputs or 1x DL input.
	Suppports input mosaic.
	 Supports two input modes: independent and mosaic modes.
	 Supports automatic identification of input source resolution and color space.
	Supports 144Hz input.
	 The optical module supports SFP+ encapsulation. The supported module
	specifications include the followings: - 10G SFP+ SR optical module
	 10G SFP+ LR optical module
	Input resolution settings are not allowed.
	Status LEDs:
	 On: The corresponding port has a signal.
	 Off: The corresponding port has no signal.
	Specifications:
	● Weight: 500 g
	 Dimensions: 193 mm × 247.12 mm × 21.15 mm
	Power consumption: 42 W
	Note:
	Four 10G SFP+ LR optical modules are included with the card and are already installed into the OPT ports.
H_1xST 2110 input card	
	ST2110(25G) PRIMARY ST2110(25G) BACKUP
	2x 25G OPT ports
	OPT 1 is used for primary input.
	 OPT 2 serves as the backup of OPT 1.
	 The primary input supports SMPTE ST 2110 (-10, 20) and SMPTE 2059 (-1, -2)
	standards.
	The backup input supports SMPTE 2022-7 standard.
	 Supports VESA standard video inputs with the maximum resolution of 4096x2160@60Hz

	- Currente & hit/10 hit 1/1/1/2/2 insula
	 Supports 8-bit/10-bit 4:4:4/4:2:2 inputs. Supports automatic identification of input source resolution and color space.
	 Supports automatic identification of input source resolution and color space. Import SDP files for offling configurations
	Import SDP files for offline configurations. Supports PT 601/PT 2020 inputs
	 Supports BT.601/BT.709/BT.2020 inputs. Supports data transmission via 25 GbE IEEE 802.3cc (25GBASE-LR) and 25 GbE
	IEEE 802.3by (25GBASE-SR) standards.
	 Supported multicast protocols: IGMPv2 and IGMPv3
	 Supports IPv4 dynamic addressing of the connector IP address and transmission of the static IP address.
	 Input resolution settings are not allowed.
	 Does not support interlaced signal inputs.
	Status LEDs:
	 On: The corresponding port has a signal.
	Off: The corresponding port has no signal.
	Specifications:
	● Weight: 500 g
	• Dimensions: 193 mm × 247.12 mm × 21.15 mm
	Power consumption: 42 W
	Notes:
	 As it takes time for the connector to obtain the image, please do not repeatedly plug and unplug the connector in a short period of time.
	 The optical module is not included, please purchase it as needed.
	 Only the optical module of the 25G bandwidth and SFP.28 standard can be installed.
	 It is recommended to purchase the optical module that comes with the front-end switch.
H_STD I/O card	COM 1 COM 2 ETHERNET 1 2 3 G 1 3 3 G 1 3 3 G 1 3 3 G
	This card can be installed into the input card slots.
	• 2x COM
	Programmable RS422/RS485/RS232 ports that are used to control the devices that adopt RS422/RS485/RS232 protocol
	 COM port pins are shown as below:
	$\bigotimes \left(\begin{array}{cccc} 1 & 2 & 3 & 4 & 5 \\ \bullet & \bullet & \bullet & \bullet \\ \bullet & 7 & 8 & 9 \end{array} \right) \bigotimes $
	 Pin wirings are shown as below:
	PIN 1 2 3 4 5 6 7 8 9
	RS-232GND
	RS-422 RXDTXD+ GND RXD+TXD-
	RS-485 AB
	• 1x ETHERNET
	 Control the device that is connected to this card.
	 10/100Mbps self-adaptive
	 TCP/IP protocol and UDP/IP protocol supported

	 Trigger the execution of the function requirements via programming.
	 Input and output modes supported
	 Pins 1, 2 and 3 can be set to either the input or output, and pin G is the common grounding pin for pins 1, 2 and 3.
	• 3x RELAY OUT
	 Connect to the relay to control the power on and off of the connected device.
	 Voltage: 30 VDC, current: 3A at maximum
	 Six pins are divided into three groups, which can be connected or disconnected via programming.
	• 3x IR OUT
	 Programmable infrared control supported
	 Pins 1, 2 and 3 are used for infrared emission, and pin G is the common grounding pin for pins 1, 2 and 3.
	Specifications:
	• Weight: 400 g
	• Dimensions: 193 mm × 247.12 mm × 21.15 mm
	Power consumption: 1.2 W
Output Card	
H_4xDVI output card	
	4x SL-DVI
	Support for single output, dual link output and 144Hz output
	Single link output:
	 Four connectors are all available for output.
	 Each connector supports the maximum resolution of 2048×1152@60Hz.
	- Custom resolutions:
	Max. width: 2560 pixels (2560×972@60Hz)
	Max. height: 2560 pixels (884×2560@60Hz)
	 Supports 8-bit RGB 4:4:4/YCbCr 4:4:4/YCbCr 4:2:2 output.
	- Supports 10-bit YCbCr 4:4:4 output.
	Dual link output:
	 Connectors 2 and 4 are available for output.
	Connector 1 copies the output on connector 2, and connector 3 copies the output on connector 4.
	 Adopts HDMI 1.4 protocol.
	 Each connector supports the maximum resolution of 4096×2160@30Hz/3840×1080@60Hz.
	 Custom resolutions:
	Max. width: 4096 pixels (4096×1124@60Hz)
	Max. height: 4096 pixels (1014×4096@60Hz)
	 Supports 8-bit RGB 4:4:4/YCbCr 4:4:4/YCbCr 4:2:2 output.
	- Supports 10-bit YCbCr 4:4:4 output.
	Status LEDs:
	On: The output connector is connected normally.
	Off: The output connector is not connected.
	Specifications:
	• Weight: 500 g
	• Dimensions: 193 mm × 247.12 mm × 21.15 mm

	Power consumption: 22.9 W
H_4xHDMI output card	OUT 1 0 2 3 0 4 HDMI 1.4 HDMI 1.4 HDMI 1.4 HDMI 1.4 HDMI 1.4 HDMI 1.4
	4x HDMI 1.4
	Support for single output, dual link output and 144Hz output
	Single link output:
	 Four connectors are all available for output.
	 Each connector supports the maximum resolution of 2048×1152@60Hz. Custom resolutions:
	Max. width: 2560 pixels (2560×972@60Hz)
	Max. height: 2560 pixels (884×2560@60Hz)
	 Supports 8-bit RGB 4:4:4/YCbCr 4:4:4/YCbCr 4:2:2 output.
	 Supports 10-bit RGB 4:4:4/YCbCr 4:4:4 output.
	• Dual link output:
	 Connectors 2 and 4 are available for output. Connector 1 conics the output on connector 2 and connector 3 conics the
	Connector 1 copies the output on connector 2, and connector 3 copies the output on connector 4.
	 Each connector supports the maximum resolution of 4096×2160@30Hz/3840×1080@60Hz.
	- Custom resolutions:
	Max. width: 4096 pixels (4096×1124@60Hz)
	Max. height: 4096 pixels (1014×4096@60Hz) – Supports 8-bit RGB 4:4:4/YCbCr 4:4:4/YCbCr 4:2:2 output.
	 Supports 0-bit RGB 4:4:4/YCbCr 4:4:4 output.
	Status LEDs:
	On: The output connector is connected normally.
	Off: The output connector is not connected.
	Specifications:
	• Weight: 500 g
	• Dimensions: 193 mm × 247.12 mm × 21.15 mm
	Power consumption: 22.1 W
H_1xHDMI2.0 output card	
	• 2x HDMI 2.0
	 Connector 2 copies the output on connector 1.
	 The connector supports the maximum resolution of
	8192×1080@60Hz/4096×2160@60Hz。
	 Custom resolutions:
	Max. width: 8192 pixels (8192×1146@60Hz)
	Max. height: 7680 pixels (1092x7680@60Hz)
	 Supports 8-bit or 10-bit RGB 4:4:4/YCbCr 4:4:4/YCbCr 4:2:2 output. Supports 144Hz output.
	Status LEDs:
	 On: The output connector is connected normally.
	 Off: The output connector is not connected.
	Specifications:

	 Weight: 500 g Dimensions: 193 mm × 247.12 mm × 21.15 mm Power consumption: 21 W 			
H_16xRJ45+2xfiber	2 4 6 8 10 12 14 16 OPT 2			
sending card	OUT 1 3 5 7 9 11 13 15 OPT 1			
	LED 4K sending card can load up to 10,400,000 pixels (max. width: 10,240 pixels, max. height: 10,240 pixels).			
	This card occupies two slots.			
	16x RJ45 Gigabit Ethernet outputs			
	 Bit depth: 8-bit 			
	A single Ethernet port loads up to 650,000 pixels.			
	- Bit depth: 10-bit			
	A single Ethernet port loads up to 320,000 pixels.			
	 Backup between Ethernet ports Supports 144Hz output. 			
	• 2x OPT outputs			
	 Support both SMF and MMF transmission. 			
	 OPT 1 copies and outputs the data on Ethernet ports 1–8. 			
	 OPT 2 copies and outputs the data on Ethernet ports 9–16. 			
	 Supports 144Hz output. 			
	Specifications:			
	• Weight: 600 g			
	• Dimensions: 193 mm × 247.12 mm × 41.25 mm			
	Power consumption: 34.2 W			
	Note: For the optical module connected to the OPT port, you need to order or purchase separately.			
H_20xRJ45 sending card	2 4 6 8 10 12 14 16 18 20 OUT 1 3 5 7 9 11 13 15 17 19			
	LED 4K sending card can load up to 13,000,000 pixels (max. width: 10,752 pixels, max. height: 10,752 pixels).			
	This card occupies two slots.			
	20x RJ45 Gigabit Ethernet outputs			
	 Bit depth: 8-bit 			
	A single Ethernet port loads up to 650,000 pixels.			
	- Bit depth: 10-bit			
	A single Ethernet port loads up to 320,000 pixels.Backup between Ethernet ports			
	Supports 144Hz output.			
	• Supports 144nz output.			

	Specifications			
	Specifications:			
	 Weight: 600 g Dimensions: 193 mm × 247.12 mm × 41.25 mm 			
	Power consumption: 40.1 W			
H_4xfiber sending card	OUT 1 2 3 4 0 0 0 0 0 0 0 0 0 0 0 0 0 0 0 0 0 0			
	4x 10G OPT ports			
	This card can load up to 20,800,000 pixels (max. width: 16,384 pixels, max. height: 16,384 pixels)			
	 Independent, copy and backup modes are supported. 			
	 SM and MM optical modules are both supported, with a transmission distance of u to 10 km. 			
	Supports 8-bit and 10-bit outputs.			
	Supports 144Hz output.			
	The optical module supports SFP+ encapsulation. The supported module specifications include the followings:			
	 10G SFP+ SR optical module 			
	 10G SFP+ LR optical module 			
	Independent Four OPT ports are all used for output and have the same loading capacity. The loading capacity of one port is equal to that of 8 Ethernet ports.			
	Copy OPT 1 and OPT 2 are used for main output. OPT 3 copies the output on OPT 1, whi OPT 4 copies the output on OPT 2.			
	Backup OPT 1 and OPT 2 are used for main output. OPT 3 serves as the backup of OPT 1, while OPT 4 serves as the backup of OPT 2.			
	Specifications:			
	Weight: 500 g			
	 Weight: 500 g Dimensions: 193 mm × 247.12 mm × 21.15 mm 			
	Power consumption: 39 W			
	Power consumption: 39 W Notes:			
	 Four 10G SFP+ LR optical modules are included with the card and are already installed into the OPT ports. 			
	 When the screen is loaded by the H_4xfiber sending card, the preset transition effect supports cut only. 			
	 When the screen is loaded by the H_4xfiber sending card, NovaLCT V5.4.8 is required for screen configurations. 			
H_4x3G-SDI output card				
	4x 3G-SDI			
	 Backward compatible with HD-SDI and SD-SDI output Each connector supports the maximum resolution of 1920×1080@60Hz. 			
	Supports 10-bit YCbCr 4:2:2 output.			
	Supports Level A format only.			
	Supports the following standard output resolutions:			
	 PAL: 720×576i@50Hz 			
	 NTSC: 720×480i@59.94Hz 			
	- 1920×1080i@50/59.94/60Hz			

	- 1280×720p@23.98/24/25/29.97/30/50/59.94/60Hz			
	– 1920×1080p@23.98/24/25/29.97/30/50/59.94/60Hz			
	Specifications:			
	• Weight: 500 g			
	• Dimensions: 193 mm × 247.12 mm × 21.15 mm			
	Power consumption: 24 W			
H_4xHDBaseT output card	OUT 1 1 1 1 1 1 1 1 1 1 1 1 1 1 1 1 1 1 1			
	4x RJ45 Gigabit Ethernet ports			
	Support for single link and dual link output modes			
	This card does not support the fade transition effect.			
	Supports the transmission distance up to 100m when Cat5e and Cat6 standard Ethernet cables are used.			
	Single link output:			
	 Four connectors are all available for output. 			
	 Each connector supports the maximum resolution of 2048×1152@60Hz. 			
	 Custom resolution: 			
	Max. width: 2560 pixels (2560×983@60Hz)			
	Max. height: 2560 pixels (884×2560@60Hz)			
	 Supports 8-bit RGB 4:4:4/YCbCr 4:4:4/YCbCr 4:2:2 output. 			
	 Supports 10-bit RGB 4:4:4/YCbCr4:4:4 output. 			
	Dual link input:			
	 Connector 2 and 4 are available for output. 			
	Connector 1 copies the output on connector 2, and connector 3 copies the output on connector 4.			
	 Each connector supports the maximum resolution of 4096x2160@30Hz/3840x1080@60Hz. 			
	 Custom resolution: 			
	Max. width: 4096 pixels (4096×1130@60Hz)			
	Max. height: 4096 pixels (1014×4096@60Hz)			
	 Supports 8-bit RGB 4:4:4/YCbCr 4:4:4/YCbCr 4:2:2 output. 			
	 Supports 0-bit RGB 4:4:4/YCbCr4:4:4 output. 			
	Status LEDs:			
	 Green (on), yellow (flashing): The backend device is connected via the Ethernet cable. 			
	 Green (off), yellow (off): The backend device or Ethernet cable is not connected. 			
	Specifications:			
	 Weight: 500 g Dimensions: 193 mm × 247.12 mm × 21.15 mm 			
	Power consumption: 32 W			
H_1x12G SDI output card	OUT 12G-SDI 12G-SDI 12G-SDI(COPY)			
	1x 12G-SDI and 1x 12G-SDI (COPY)			
	• The 12G-SDI connector is used for primary output, and the other one copies the output on the 12G-SDI.			
L	1			

	Backward compatible with 6G-SDI, 3G-SDI, HD-SDI and SD-SDI
	• Supports ST-2082-1 (12G), ST-2081-1 (6G), ST-424 (3G), ST-292 (HD) and SMPTE 259 SD.
	• Each connector supports the maximum resolution of 4096×2160@60Hz.
	Supports 10-bit YCbCr 4:2:2 output.
	 Custom output resolution settings are not allowed.
	 Does not support switching between Level A and Level B formats, and only Level A format is supported.
	Specifications:
	• Weight: 500 g
	• Dimensions: 193 mm × 247.12 mm × 21.15 mm
	Power consumption: 20 W
H_2xRJ45+1xHDMI1.3 preview card	MVR 1 1 2 1 1 1 1 1 1 1 1 1 1 1 1 1 1 1 1 1
	 2x RJ45 Gigabit Ethernet outputs
	Connect to the network for monitoring the inputs and outputs.
	• 1x HDMI 1.3
	Connect to a monitor for displaying the monitoring information.
	Specifications:
	• Weight: 500 g
	• Dimensions: 193 mm × 247.12 mm × 21.15 mm
	Power consumption: 19.5 W
H_Control Card	
	OP ETHERNET USB1 USB2 IN COM OUT
GENLOCK	Supports bi-level and tri-level.
	 IN: Accept the Genlock signal.
	LOOP: Loop the Genlock signal.
ETHERNET	A Gigabit Ethernet port
	Connect to the control PC for communication.
	Connect to the router, switch or PC.
	For Web control and NovaLCT screen configuration
USB 1 & USB 2	2x USB 2.0
	Update the device program.
	Import or export the device configuration parameters.
	Note:
	The USB connectors cannot provide power for the connected devices.
СОМ	A serial port that adopts RS232 serial protocol
	Support for central control system
	 IN: Accept the commands from the central control system for the control of H series devices.
	OUT: Output the custom commands for the control of other devices.
	Notes:
1	The COM port cannot be connected to the network (router or switch) or LED

	cabinet (receiving card).The COM OUT port cannot be used for device cascading control.		
Power switch	 - / ON: Power on the device. O / OFF: Power off the device. 		
Specifications	 Weight: 500 g Dimensions: 193 mm × 247.12 mm × 21.15 mm Power consumption: 6.2 W 		

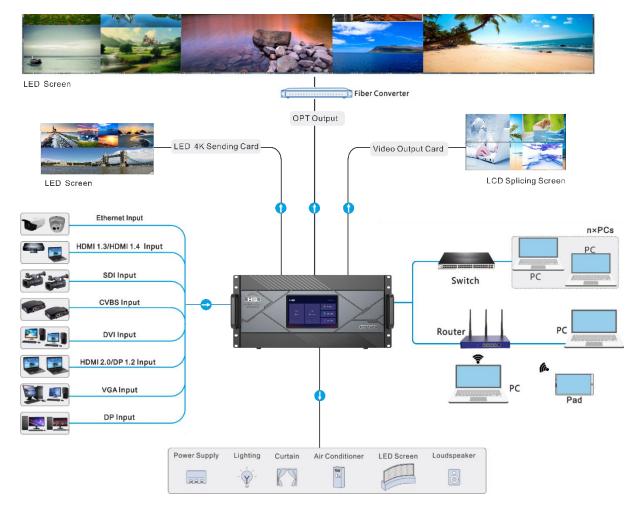
Limitation On Use

- If the total layer quantity in the current preset or the preset to be switched exceeds 16x SL layers, 8x DL layers or 4x 4K layers, the fade transition effect is not supported, while the cut transition is enabled by default.
- The layer capacity is matched with the connector specification. If the specification of the connected input source is lower than the connector specification, the latter shall prevail.

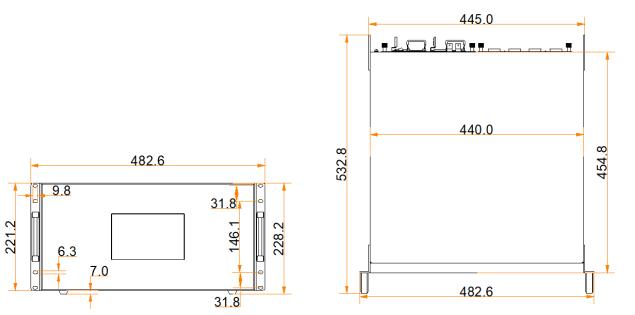
For example, an input source with the resolution of 1080p is connected to an HDMI 2.0 connector, and use this connector to add a layer. The layer capacity is 4K instead of SL.

• Only the H_2xfiber input card supports input mosaic on a single card.

Applications



Dimensions



Tolerance: ±0.5 Unit: mm

Specifications

Model		H5	
Rack Unit		5U	
Max. Input Cards		10	
Max. Input Channels		40	
Max. Output Cards		3	
Max. Output Channels		12	
Max. Loading Capacity	H_16xRJ45+2xfiber sending card	31.2 million pixels	
	H_20xRJ45 sending card	39 million pixels	
	H_4xfiber sending card	62.4 million pixels	
Max. Layers		48	
Electrical Specifications	Power connector	100–240V~, 50/60Hz, 10A–5A Note: The H5 comes with a single power supply. A redundant power supply is optional.	
	Power consumption	400 W	

Operating	Temperature	0°C to 45°C		
Environment	Humidity	0% RH to 80% RH, non-condensing		
Storage	Temperature	-10°C to +60°C		
Environment	Humidity	0% RH to 95% RH, non-condensing		
Physical Specifications	Dimensions	482.6 mm × 532.8 mm × 228.2 mm		
	Net weight	17 kg (chassis)		
	Gross weight	21.3 kg (chassis)		
Noise Level (typical at 25°C /77°F)		< 45 dB (A)		
Packing Information	Packing box	780 mm × 615 mm × 345 mm		
	Accessories	1x Power cord 1x RJ45 Ethernet cable 1x Grounding cable 1x HDMI cable 1x Quick Start Guide 1x Certificate of Approval 1x Safety Manual 1x Custom Letter		

Video Source Features

Input Connector	Color Depth		Max. Input Resolution
HDMI 2.0	8-bit	RGB 4:4:4	4096×2160@60Hz
		YCbCr 4:4:4	8192×1080@60Hz
		YCbCr 4:2:2	
	10-bit	RGB 4:4:4	4096×2160@30Hz
		YCbCr 4:4:4	4096×1080@60Hz
		YCbCr 4:2:2	4096×2160@60Hz
DP 1.2	8-bit	RGB 4:4:4	4096×2160@60Hz 8192×1080@60Hz
		YCbCr 4:4:4	
		YCbCr 4:2:2	
	10-bit	RGB 4:4:4	4096×2160@30Hz
		YCbCr 4:4:4	4096×1080@60Hz
		YCbCr 4:2:2	4096×2160@60Hz

Input Connector	Color Depth		Max. Input Resolution
HDMI 1.4 DP 1.1	8-bit	RGB 4:4:4	4096×1080@60Hz
		YCbCr 4:4:4	
		YCbCr 4:2:2	
	10-bit	RGB 4:4:4	2048×1152@60Hz
		YCbCr 4:4:4	
		YCbCr 4:2:2	4096×1080@60Hz
HDMI 1.3	8-bit	RGB 4:4:4	2048×1152@60Hz
		YCbCr 4:4:4	
		YCbCr 4:2:2	
	10-bit	RGB 4:4:4	2048×1152@60Hz
		YCbCr 4:4:4	
		YCbCr 4:2:2	
SL-DVI	8-bit	RGB 4:4:4	2048×1152@60Hz
DL-DVI	8-bit	RGB 4:4:4	3840×1080@60Hz
VGA	-	RGB 4:4:4	1920×1080@60Hz
CVBS			
3G-SDI	 Supports up to 1920×1080@60Hz video inputs. Input resolution and bit depth settings are not allowed. Supports ST-424 (3G) and ST-292 (HD). 		
12G-SDI	 Supports up to 4096×2160@60Hz video inputs. Input resolution and bit depth settings are not allowed. Supports ST-2082-1 (12G), ST-2081-1 (6G), ST-424 (3G) and ST-292 (HD). 		

Notes and Cautions

Notes For Battery

- The battery is not intended to be replaced.
- Disposal of a battery into fire or a hot oven, or mechanically crushing or cutting of a battery can result in an explosion.
- Leaving a battery in an extremely high temperature surrounding environment can result in an explosion or the leakage of flammable liquid or gas.
- A battery subjected to extremely low air pressure may result in an explosion or the leakage of flammable liquid or gas.

Notes for Installation

When the product needs to be installed on the rack, 8 screws at least M5*8 should be used to fix it. The rack for installation shall bear at least four times the total weight of the mounted equipment.

- A. Elevated Operating Ambient If installed in a closed or multi-unit rack assembly, the operating ambient temperature of the rack environment may be greater than room ambient. Therefore, consideration should be given to installing the equipment in an environment compatible with the maximum ambient temperature (Tma) specified by the manufacturer.
- B. Reduced Air Flow Installation of the equipment in a rack should be such that the amount of air flow required for safe operation of the equipment is not compromised.
- C. Mechanical Loading Mounting of the equipment in the rack should be such that a hazardous condition is not achieved due to uneven mechanical loading.
- D. Circuit Overloading Consideration should be given to the connection of the equipment to the supply circuit and the effect that overloading of the circuits might have on overcurrent protection and supply wiring.
 Appropriate consideration of equipment nameplate ratings should be used when addressing this concern.
- E. Reliable Earthing Reliable earthing of rack-mounted equipment should be maintained. Particular attention should be given to supply connections other than direct connections to the branch circuit (e.g. use of power strips).

FCC Caution

Any changes or modifications not expressly approved by the party responsible for compliance could void the user's authority to operate the equipment.

This device complies with part 15 of the FCC Rules. Operation is subject to the following two conditions: (1) This device may not cause harmful interference, and (2) this device must accept any interference received, including interference that may cause undesired operation.

Note: This equipment has been tested and found to comply with the limits for a Class A digital device, pursuant to part 15 of the FCC Rules. These limits are designed to provide reasonable protection against harmful interference when the equipment is operated in a commercial environment. This equipment generates, uses, and can radiate radio frequency energy and, if not installed and used in accordance with the instruction manual, may cause harmful interference to radio communications. Operation of this equipment in a residential area is likely to cause harmful interference in which case the user will be required to correct the interference at his own expense.

Others

- This is Class A product. In a domestic environment, this product may cause radio interference in which case the user may be required to take adequate measures.
- Please read the specifications thoroughly and use the product in accordance with the requirements. If you have any questions about the specifications, please contact us immediately. If you use the product improperly, not following the requirements, or for illegal purposes, you shall be solely responsible for any consequences arising therefrom.

Copyright © 2024 Xi'an NovaStar Tech Co., Ltd. All Rights Reserved.

No part of this document may be copied, reproduced, extracted or transmitted in any form or by any means without the prior written consent of Xi'an NovaStar Tech Co., Ltd.

Trademark

NOVASTAR is a trademark of Xi'an NovaStar Tech Co., Ltd.

Statement

Thank you for choosing NovaStar's product. This document is intended to help you understand and use the product. For accuracy and reliability, NovaStar may make improvements and/or changes to this document at any time and without notice. If you experience any problems in use or have any suggestions, please contact us via the contact information given in this document. We will do our best to solve any issues, as well as evaluate and implement any suggestions.

Official website www.novastar.tech

Technical support support@novastar.tech