


# H2

# Video Wall Splicer



# Specifications

# **Change History**

Document Version	Release Date	Description
V1.11.0	2024-01-10	<ul> <li>Added the description of the accompanied audio for the following cards.         <ul> <li>H_4xHDMI input card</li> <li>H_1xDP1.2 input card</li> <li>H_1xHDMI2.0+1xDP1.2 input card</li> <li>H_1xHDMI2.0 input card</li> <li>H_2xDP1.1 input card</li> </ul> </li> <li>Added the description of 144Hz input/output for the following connectors HDMI, DP, DVI, OPT ports and Ethernet ports</li> </ul>
V1.10.0	2023-08-18	Added the descriptions of the following cards: • H_4xHDBaseT input card • H_2xAudio input+2xAudio output card • H_4x3G-SDI output card • H_4xHDBaseT output card
V1.9.0	2023-03-06	Updated the appearance of the H_1xHDMI2.0+1xDP1.2 input card.
V1.8.0	2023-02-17	Added the description of the H_4xfiber sending card.
V1.7.0	2022-12-05	<ul> <li>Added the descriptions of the H_4xDVI output card, H_4xHDMI output card and H_1xHDMI2.0 output card.</li> <li>Updated the decoding capability description of the H_2xRJ45 IP input card.</li> </ul>
V1.6.0	2022-04-30	<ul> <li>Added the section of Notes and Cautions.</li> <li>Updated the certifications.</li> <li>Added the description of the H_1xDP1.2 input card.</li> </ul>
V1.5.0	2021-04-30	Added the description of the H_1xHDMI2.0 input card.



### Introduction

The H2 is NovaStar's newest generation of video wall splicer, featuring excellent image quality and designed especially for fine-pitch LED screens. The H2 can work as splicing processors that integrate both video processing and video control capabilities, or work as pure splicing processors. The whole unit adopts a modular and plug-in design, and allows for flexible configuration and hot swapping of input and output cards. Thanks to excellent features and stable performance, the H2 can be widely used in a variety of applications, such as energy and power, judicial departments and prisons, military command, water conservancy and hydrology, meteorologic earthquake prediction, enterprise management, metallurgy of steel, banking and finance, national defense, public security traffic management, exhibitions and presentations, production scheduling, radio and television, educational and scientific research, as well as stage rental applications.

Based on the powerful hardware FPGA system architecture, with a modular and plug-in design, the H2 features a stable and highly efficient pure hardware architecture, and provides a variety of connector modules for flexible and personalized configuration, allowing for easy maintenance and low failure rate. The H2 provides the industry-standard input connectors, including HDMI, DVI, DP, VGA, CVBS, SDI and IP, and supports 10-bit video source input and processing, as well as 4K high-definition inputs and outputs. The H2 also provides three kinds of LED 4K sending cards, allowing for the backup between the OPT ports and Ethernet ports as well as ultra-long distance transmission. Moreover, the H2 supports multi-screen and multi-layer management, input and output EDID management and monitoring, input source renaming, BKG and OSD settings and more, bringing you a rich image construction experience.

In addition, the H2 adopts the B/S architecture and supports cross-platform, cross-system access and control without the need to install an application program. On a Windows, Mac, iOS, Android or Linux platform, online collaboration of multiple users is supported and the Web page response speed is very fast, which greatly improves on-site setup efficiency. What's more, the H2 supports online firmware update, allowing for easy hardware update on a PC.

# Certifications

CCC, CE, FCC, IC, RCM, UKCA, KC, NOM, CMIM, CB

If the product does not have the relevant certifications required by the countries or regions where it is to be sold, please contact NovaStar to confirm or address the problem. Otherwise, the customer shall be responsible for the legal risks caused or NovaStar has the right to claim compensation.

### **Features**

#### Modular and plug-in design, free combination at your will

- Three kinds of LED 4K sending cards
  - H\_20xRJ45 sending card loads up to 13,000,000 pixels.
  - H\_16xRJ45+2xfiber sending card loads up to 10,400,000 pixels and provides two OPT ports that copy the outputs on Ethernet ports.
  - H\_4xfiber sending card loads up to 20,800,000 pixels and supports three working modes, including independent, copy and backup.
  - The three cards mentioned above cannot be used together to load the same screen.
  - Multi-capacity configuration on a single card slot

#### Multi-screen management for centralized control

- Each screen can have its own output resolution.
- Output mosaic

- 4x 2K×1K@60Hz
- 2x 4K×1K@60Hz
- 1x 4Kx2K@60Hz
- Simple screen configuration using a single card and connector
- Online status monitoring of all input and output cards
- Hot-swappable input and output cards
- H\_2xRJ45 IP input card supports up to 512 IP camera inputs and input mosaic.
- Auto decryption of HDCP-encrypted sources
- Decimal frame rates supported
  - HDR10 and HLG processing

Adopts the frame synchronization technology, which ensures all the output connectors output the image synchronously, and the image is



complete and played smoothly, without any stuck, frame loss, tearing or piecing.

Irregular screen configuration
 Supports irregular rectangle mosaic without any limitations.

#### Diverse display possibilities for flexible configuration

Multi-layer display

A single card supports 16x 2K layers, 8x DL layers or 4x 4K layers.

All layers support cross-connector output and the layer quantity is not reduced for crossconnector output.

High-definition scrolling text

Customize the scrolling text content, such as slogans or notification messages, and set the text style, scrolling direction and speed.

Up to 2,000 presets

Fade effect and seamless switching supported, less than 60ms preset switching duration

• Scheduled playback of preset playlist

Set whether to add the presets to playlist, which is ideal for monitoring, exhibitions, presentations, and other applications.

- OSD settings on a single screen and adjustable OSD transparency
- BKG settings

BKG images do not occupy the layer resources.

The max. width and height of a BKG image is up to 15K and 8K respectively.

#### Web-page control, easy, friendly and convenient

Web control Real-time response and 1000M/100M selfadaptive network control, allowing for multi-user collaboration

#### Status monitoring for better stability and reliability

- Self-test for fault detection
- Auto monitoring and alarms

Supports hardware monitoring, such as fan rotation speed, module temperature and voltage, running status, and sends fault alarms if necessary.

- Input source grouping management
- Eye saver mode Display the image in a warmer but less bright way to relieve eye strain.
- LCD bezel compensation
- Channel logo management

Set a text or image logo for identifying the input source.

 Input source cropping and renaming after cropping

Crop any input source image and form a new input source after cropping.

- HDR and 10-bit video processing, allowing for a more exquisite and clear image
- Color adjustment

Output connector color and screen color adjustable, including the brightness, contrast, saturation, hue and Gamma

- XR scenario control
- 3D function

Work with NovaStar's 3D emitter – EMT200 to enjoy the 3D visual effect.

Low latency

Reduce the latency from the input source to the receiving card to as low as 1 frame.

- Monitoring of inputs and outputs on Web page
- Firmware update on Web page
- Ark Visualized Management and Control Platform app control on pad device
- Backup design
  - Backup between devices
    - Backup between LED 4K sending cards



# Appearance

#### **Front Panel**




\*The picture shown is for illustration purpose only. Actual product may vary due to product enhancement.

#### Notes:

- This product can only be placed horizontally. Do not mount vertically or upside-down.
- The product can be mounted in a standard 19-inch rack capable of withstanding at least four times the total weight of the mounted equipment. Four M5 screws should be used to fix the product.

Name	Description
LCD screen	Displays the device status and monitoring information.

#### **Rear Panel**



\*The picture shown is for illustration purpose only. Actual product may vary due to product enhancement.

#### Notes:

- The silkscreen marking "I-x" or "I/x" indicates the slot is dedicated to the input card. "I" stands for input and "x" stands for the slot number. For example, "I-1" indicates this slot is the 1st input slot and for installing an input card only.
- The silkscreen marking "O-x" or "O/x" indicates the slot is dedicated to the output card. "O" stands for output and "x" stands for the slot number. For example, "O-10" indicates this slot is the 10th output slot and for installing an output card only.
- The silkscreen marking "MVR" indicates the slot can accept an input card or preview card.

Input Card	
H_4xDVI input card	Support for single link and dual link input modes, 10-bit input source and 144Hz input HDCP 1.4 compliant Does not support interlaced signal input. • Single link mode:



	<ul> <li>Four DVI connectors are all used for input.</li> </ul>
	<ul> <li>Each connector supports the maximum resolution of 2048×1152@60Hz and</li> </ul>
	the minimum resolution of 800×600@60Hz.
	- Custom resolutions:
	Max. width: 2560 pixels (2560×972@60Hz)
	Max. height: 2560 pixels (884×2560@60Hz)
	Dual link mode:     Connectore 2 and 4 are used for input, and connectore 1 and 2 are
	<ul> <li>Connectors 2 and 4 are used for input, and connectors 1 and 3 are unavailable.</li> </ul>
	<ul> <li>Each connector supports the maximum resolution of 3840×1080@60Hz and the minimum resolution of 800×600@60Hz.</li> </ul>
	<ul> <li>Custom resolutions:</li> </ul>
	Max. width: 3840 pixels (3840×1124@60Hz)
	Max. height: 4095 pixels (1014×4095@60Hz)
	Status LEDs:
	On: The input source is accessed normally.
	Off: No input source is accessed or the input source is abnormal.
	Specifications:
	• Weight: 550 g
	• Dimensions: 193 mm × 247.12 mm × 21.15 mm
	Power consumption: 9.4 W
H_4xHDMI input card	IN 1 0 2 3 0 4 ↓ ↓ ↓ ↓ ↓ ↓ ↓ ↓ ↓ ↓ ↓ ↓ ↓ ↓ ↓ ↓ ↓ ↓ ↓
	Support for 10-bit input source, accompanied audio and 144Hz input
	Does not support interlaced signal input.
	For HDMI 1.3 inputs:
	<ul> <li>Four connectors are all used for input.</li> </ul>
	• Each connector supports the maximum resolution of 2048×1152@60Hz, and the
	minimum resolution of 800×600@60Hz.
	Custom resolutions:
	Max. width: 2560 pixels (2560×972@60Hz)
	Max. height: 2560 pixels (884×2560@60Hz)
	HDCP 1.4 compliant
	For HDMI 1.4 inputs:
	• Two HDMI 1.4 connectors are used for input, but two HDMI 1.3 connectors are unavailable.
	• Each connector supports the maximum resolution of 3840×1080@60Hz.
	Custom resolutions:
	Max. width: 3840 pixels (3840×1124@60Hz)
	Max. height: 4095 pixels (1014×4095@60Hz)
	HDCP 1.4 compliant
	Status LEDs:
	On: The input source is accessed normally.
	Off: No input source is accessed or the input source is abnormal.
	Specifications:
	• Weight: 550 g



	Power consumption: 9.3 W
H_1xHDMI2.0+1xDP1.2 input card	IN 1 2.0 2 HDMI 2.0 DP 1.2
	Only one connector can be used each time.
	Set to use which connector on the Web page. The default option is HDMI 2.0 connector.
	Support for accompanied audio and 144Hz input
	Does not support interlaced signal input.
	• 1x HDMI 2.0
	<ul> <li>Backward compatible with HDMI 1.4 and HDMI 1.3</li> </ul>
	<ul> <li>Supports the maximum resolution of 3840×2160@60Hz.</li> </ul>
	<ul> <li>HDCP 2.2 compliant</li> </ul>
	<ul> <li>Custom resolutions:</li> </ul>
	Max. width: 4092 pixels (4092×2261@60Hz)
	Max. height: 4095 pixels (2188×4095@60Hz)
	• 1x DP 1.2
	- Backward compatible with DP 1.1
	<ul> <li>Supports the maximum resolution of 4096x2160@60Hz or 8192x1080@60Hz.</li> <li>UDCD 2.2 compliant</li> </ul>
	<ul> <li>HDCP 2.2 compliant</li> <li>Custom resolutions:</li> </ul>
	Max. width: 8192 pixels (8192×1146@60Hz)
	Max. height: 4095 pixels (2188×4095@60Hz)
	Status LEDs:
	<ul> <li>On: The input source is accessed normally.</li> </ul>
	<ul> <li>Off: No input source is accessed or the input source is abnormal.</li> </ul>
	Specifications:
	• Weight: 550 g
	<ul> <li>Dimensions: 193 mm × 247.12 mm × 21.15 mm</li> </ul>
	• Power consumption: 9.6 W
H_2xRJ45 IP input card	IN 1 2 ETHERNET 2 ETHERNET
	2x RJ45 Gigabit Ethernet ports
	Support for interlaced signal input
	Supported protocols: RTSP, GB28181 and ONVIF
	Supported coding formats: H.264 and H.265
	Single card decoding capability:
	– 4x 4K×2K
	– 8x 4K×1K
	– 16x 2K×1K
	DHCP compliant
	Specifications:
	• Weight: 550 g
	• Dimensions: 193 mm × 247.12 mm × 21.15 mm
	Power consumption: 11.5 W



H_4x3G SDI input card	IN1 (1)2 (1)3 (1)1 (1)4 (1)1 (1)3G-SDI3G-SDI3G-SDI3G-SDI3G-SDI4x 3G-SDI• Backward compatible with HD-SDI and SD-SDI• Supports ST-424 (3G), ST-292 (HD) and SMPTE 259 SD.• Each connector supports the maximum resolution of 1920×1080@60Hz.• Supports 1080i/576i/480i de-interlacing processing.Status LEDs:• On: The input source is accessed normally.• Off: No input source is accessed or the input source is abnormal.
	Specifications:
	<ul> <li>Weight: 550 g</li> <li>Dimensions: 193 mm × 247.12 mm × 21.15 mm</li> </ul>
	<ul> <li>Dimensions. 193 mm × 247.12 mm × 21.15 mm</li> <li>Power consumption: 12.6 W</li> </ul>
H_2xCVBS+2xVGA input card	
	2x VGA
	• Each connector supports the maximum resolution of 1920×1200@60Hz.
	2x CVBS
	Supports PAL and NTSC.
	Status LEDs:
	On: The input source is accessed normally.
	Off: No input source is accessed or the input source is abnormal.
	Specifications:
	<ul> <li>Weight: 550 g</li> <li>Dimensions: 193 mm × 247.12 mm × 21.15 mm</li> </ul>
	<ul> <li>Dimensions: 193 mm × 247.12 mm × 21.15 mm</li> <li>Power consumption: 9.3 W</li> </ul>
H_4xVGA input card	$ \begin{array}{c c c c c c c c c c c c c c c c c c c $
	4x VGA
	• Each connector supports the maximum resolution of 1920×1200@60Hz.
	Status LEDs:
	On: The input source is accessed normally.
	Off: No input source is accessed or the input source is abnormal.
	Specifications:
	• Weight: 550 g
	• Dimensions: 193 mm × 247.12 mm × 21.15 mm
	Power consumption: 16.2 W



H_2xDP1.1 input card	□ N 1 2 DP 1.1 0 DP 1.1 0 DP 1.1 0 DP 1.1
	2x DP1.1
	<ul> <li>Each connector supports the maximum resolution of 3840×1080@60Hz or 3840×2160@30Hz.</li> </ul>
	Custom resolutions:
	<ul> <li>Max. width: 3840 pixels (3840×1124@60Hz)</li> </ul>
	<ul> <li>Max. height: 4095 pixels (1014×4095@60Hz)</li> </ul>
	• Supports 8-bit and 10-bit inputs.
	HDCP 1.3 compliant.
	Supports accompanied audio.
	Supports 144Hz input.
	Does not support interlaced signal input.
	Status LEDs:
	<ul> <li>On: The input source is accessed normally.</li> </ul>
	<ul> <li>Off: No input source is accessed or the input source is abnormal.</li> </ul>
	Specifications:
	<ul> <li>Weight: 550 g</li> <li>Dimensions: 193 mm × 247.12 mm × 21.15 mm</li> </ul>
	<ul> <li>Power consumption: 11.5 W</li> </ul>
H_1xDP1.2 input card	
	1x DP 1.2
	Backward compatible with DP 1.1
	• Each connector supports the maximum resolution of 4096×2160@60Hz or 8192×1080@60Hz.
	Custom resolutions:
	<ul> <li>Max. width: 8192 pixels (8192×1146@60Hz)</li> </ul>
	- Max. height: 4095 pixels (2188×4095@60Hz)
	HDCP 2.2 compliant.
	Supports accompanied audio.
	• Supports 144Hz input.
	Status LEDs:
	On: The input source is accessed normally.
	<ul> <li>Off: No input source is accessed or the input source is abnormal.</li> </ul>
	Specifications:
	• Weight: 550 g
	• Dimensions: 193 mm × 247.12 mm × 21.15 mm
	Power consumption: 9.4 W
H_1x12G SDI input card	IN 12G-SDI IN 12G-SDI LOOP
	• 1x 12G-SDI IN
	<ul> <li>Backward compatible with 6G-SDI, 3G-SDI, HD-SDI and SD-SDI</li> </ul>
	<ul> <li>Supports ST-2082-1 (12G), ST-2081-1 (6G), ST-424 (3G), ST-292 (HD) and SMPTE 259 SD.</li> </ul>
	<ul> <li>Each connector supports the maximum resolution of 4096×2160@60Hz.</li> </ul>



	<ul> <li>Supports 1080i/576i/480i de-interlacing processing.</li> </ul>
	<ul> <li>Does not support input resolution and bit depth settings.</li> </ul>
	1x 12G-SDI LOOP
	Loop out the 12G-SDI signal.
	Status LEDs:
	<ul> <li>On: The input or loop output is connected normally.</li> <li>Off: No input or loop output is connected or the input or loop output is</li> </ul>
	<ul> <li>Off: No input or loop output is connected or the input or loop output is abnormal.</li> </ul>
	Specifications:
	• Weight: 550 g
	<ul> <li>Dimensions: 193 mm × 247.12 mm × 21.15 mm</li> </ul>
	Power consumption: 12 W
H_1xHDMI2.0 input card	
	1x HDMI 2.0
	<ul> <li>Backward compatible with HDMI 1.4 and HDMI 1.3</li> </ul>
	<ul> <li>Each connector supports the maximum resolution of 3840×2160@60Hz.</li> </ul>
	HDCP 2.2 compliant.
	Supports accompanied audio.
	Supports 144Hz input.
	Custom resolutions:
	<ul> <li>Max. width: 4092 pixels (4092×2261@60Hz)</li> </ul>
	<ul> <li>Max. height: 4095 pixels (2188×4095@60Hz)</li> </ul>
	Status LEDs:
	<ul> <li>On: The input source is accessed normally.</li> </ul>
	<ul> <li>Off: No input source is accessed or the input source is abnormal.</li> </ul>
	Specifications:
	• Weight: 550 g
	<ul> <li>Dimensions: 193 mm × 247.12 mm × 21.15 mm</li> </ul>
	Power consumption: 9.3 W
H_2xAudio input+2xAudio output card	$ \begin{array}{ c c c c c c c c c c c c c c c c c c c$
	Single channel: 4x phoenix audio inputs, 4x phoenix audio outputs
	Dual channel: 2x phoenix audio inputs, 2x phoenix audio outputs
	<ul> <li>Audio sampling rate: 48 kHz</li> </ul>
	• When the single channel balanced audio is used as the audio source, both the input and output audio channels are four.
	• When the dual channel balanced audio is used as the audio source, both the input and output channels will be halved.
	<ul> <li>Output the accompanied audio of the video input connector and the audio of the audio input card.</li> </ul>
	<ul> <li>Output volume adjustment and one-click mute function supported</li> </ul>
	<ul> <li>Switching between the single channel and dual channel</li> </ul>
	<ul> <li>Audio output delay supported</li> </ul>
	Specifications:
	• Weight: 550 g
	<ul> <li>Dimensions: 193 mm × 247.12 mm × 21.15 mm</li> </ul>



	Power consumption: 6 W
H_4xHDBaseT input card	HDBaseT 2 HDBaseT 4 HDBaseT HDBaseT HDBaseT HDBaseT
	4x RJ45 Gigabit Ethernet ports
	Support for single link and dual link input modes, and accompanied audio
	Single link input:
	<ul> <li>Four connectors are all available for input.</li> <li>Each connector supports the maximum resolution of 1020×1080@60Hz</li> </ul>
	<ul> <li>Each connector supports the maximum resolution of 1920×1080@60Hz.</li> <li>Custom resolution:</li> </ul>
	Max. width: 2560 pixels (2560×983@60Hz)
	Max. height: 2560 pixels (884×2560@60Hz)
	<ul> <li>HDCP 1.4 compliant</li> </ul>
	Dual link input:
	<ul> <li>Connector 2 and 4 are available for input.</li> <li>Each connector supports the maximum resolution of 2840-2460@2014</li> </ul>
	<ul> <li>Each connector supports the maximum resolution of 3840×2160@30Hz.</li> <li>Custom resolution:</li> </ul>
	Max. width: 3840 pixels (3840×1202@60Hz)
	Max. height: 3840 pixels (1092×3840@60Hz)
	<ul> <li>HDCP 1.4 compliant</li> </ul>
	Status LEDs:
	Green: Indicating the input source access status
	<ul> <li>On: The input source is accessed normally.</li> <li>Off. No input source is accessed</li> </ul>
	<ul> <li>Off: No input source is accessed.</li> <li>Yellow: Indicating the input source status</li> </ul>
	<ul> <li>On: The input source is normal.</li> </ul>
	<ul> <li>Off: The input source has no signal or the input source is abnormal.</li> </ul>
	<ul> <li>Flashing: The connector is in communication.</li> </ul>
	Specifications:
	• Weight: 500 g
	<ul> <li>Dimensions: 193 mm × 247.12 mm × 21.15 mm</li> <li>Power consumption: 39 W</li> </ul>
H_STD I/O card	
	This card can be installed into the input card slots.
	• 2x COM
	Programmable RS422/RS485/RS232 ports that are used to control the devices that adopt RS422/RS485/RS232 protocol
	<ul> <li>COM port pins are shown as below:</li> </ul>
	$(\bigcirc) \left( \begin{array}{cccc} 1 & 2 & 3 & 4 & 5 \\ \hline 0 & 0 & 0 & 0 \\ \hline 0 & 7 & 8 & 9 \end{array} \right) (\bigcirc)$
	<ul> <li>Pin wirings are shown as below:</li> </ul>



	PIN 1 2 3 4 5 6 7 8 9
	RS-232 ——RXD-TXD ——GND ———
	RS-422 RXDTXD+ GND RXD+TXD-
	RS-485 ————————————————————————————————————
	• 1× ETHERNET
	<ul> <li>Control the device that is connected to this card.</li> </ul>
	<ul> <li>- 10/100Mbps self-adaptive</li> </ul>
	<ul> <li>TCP/IP protocol and UDP/IP protocol supported</li> </ul>
	• 3x I/O
	<ul> <li>Trigger the execution of the function requirements via programming.</li> </ul>
	<ul> <li>Input and output modes supported</li> </ul>
	<ul> <li>Pins 1, 2 and 3 can be set to either the input or output, and pin G is the common grounding pin for pins 1, 2 and 3.</li> </ul>
	• 3x RELAY OUT
	<ul> <li>Connect to the relay to control the power on and off of the connected device.</li> </ul>
	<ul> <li>Voltage: 30 VDC, current: 3A at maximum</li> </ul>
	<ul> <li>Six pins are divided into three groups, which can be connected or disconnected via programming.</li> </ul>
	• 3x IR OUT
	<ul> <li>Programmable infrared control supported</li> </ul>
	<ul> <li>Pins 1, 2 and 3 are used for infrared emission, and pin G is the common grounding pin for pins 1, 2 and 3.</li> </ul>
	Specifications:
	• Weight: 400 g
	• Dimensions: 193 mm × 247.12 mm × 21.15 mm
	<ul> <li>Power consumption: 1.2 W</li> </ul>
Output Card	
H_4xDVI output card	
	Support for single output, dual link output and 144Hz output
	• Single link output:
	<ul> <li>Four connectors are all available for output.</li> </ul>
	<ul> <li>Each connector supports the maximum resolution of 2048×1152@60Hz.</li> <li>Custom resolutions:</li> </ul>
	Max. width: 2560 pixels (2560×972@60Hz)
	Max. height: 2560 pixels (2560×972@60112) Max. height: 2560 pixels (884×2560@60Hz)
	<ul> <li>Supports 8-bit RGB 4:4:4/YCbCr 4:4:4/YCbCr 4:2:2 output.</li> </ul>
	<ul> <li>Supports 0-bit YCbCr 4:4:4 output.</li> </ul>
	Dual link output:
	<ul> <li>Connectors 2 and 4 are available for output.</li> </ul>
	Connector 1 copies the output on connector 2, and connector 3 copies the
	output on connector 4.
	<ul> <li>Adopts HDMI 1.4 protocol.</li> <li>Each connector supports the maximum resolution of</li> </ul>
L	<ul> <li>Each connector supports the maximum resolution of</li> </ul>



	4096×2160@30Hz/3840×1080@60Hz.
	- Custom resolutions:
	Max. width: 4096 pixels (4096×1124@60Hz)
	Max. height: 4096 pixels (1014×4096@60Hz)
	<ul> <li>Supports 8-bit RGB 4:4:4/YCbCr 4:4:4/YCbCr 4:2:2 output.</li> </ul>
	<ul> <li>Supports 10-bit YCbCr 4:4:4 output.</li> </ul>
	Status LEDs:
	On: The output connector is connected normally.
	Off: The output connector is not connected.
	Specifications:
	• Weight: 500 g
	<ul> <li>Dimensions: 193 mm × 247.12 mm × 21.15 mm</li> </ul>
	Power consumption: 22.9 W
H_4xHDMI output card	OUT         1         0         2         3         0         4           HDMI 1.4         HDMI 1.4         HDMI 1.4         HDMI 1.4         HDMI 1.4         HDMI 1.4
	4x HDMI 1.4
	Support for single output, dual link output and 144Hz output
	Single link output:
	<ul> <li>Four connectors are all available for output.</li> </ul>
	<ul> <li>Each connector supports the maximum resolution of 2048×1152@60Hz.</li> </ul>
	<ul> <li>Custom resolutions:</li> </ul>
	Max. width: 2560 pixels (2560×972@60Hz)
	Max. height: 2560 pixels (884×2560@60Hz)
	<ul> <li>Supports 8-bit RGB 4:4:4/YCbCr 4:4:4/YCbCr 4:2:2 output.</li> </ul>
	<ul> <li>Supports 10-bit RGB 4:4:4/YCbCr 4:4:4 output.</li> </ul>
	Dual link output:
	<ul> <li>Connectors 2 and 4 are available for output.</li> </ul>
	Connector 1 copies the output on connector 2, and connector 3 copies the output on connector 4.
	<ul> <li>Each connector supports the maximum resolution of 4096x2160@30Hz/3840x1080@60Hz.</li> </ul>
	<ul> <li>Custom resolutions:</li> </ul>
	Max. width: 4096 pixels (4096×1124@60Hz)
	Max. height: 4096 pixels (1014×4096@60Hz)
	<ul> <li>Supports 8-bit RGB 4:4:4/YCbCr 4:4:4/YCbCr 4:2:2 output.</li> </ul>
	<ul> <li>Supports 10-bit RGB 4:4:4/YCbCr 4:4:4 output.</li> </ul>
	Status LEDs:
	On: The output connector is connected normally.
	Off: The output connector is not connected.
	Specifications:
	● Weight: 500 g
	<ul> <li>Dimensions; 193 mm × 247.12 mm × 21.15 mm</li> </ul>
	Power consumption: 22.1 W
H_1xHDMI2.0 output card	OUT HDMI 2.0 1 HDMI 2.0 1 HDMI 2.0 1 HDMI 2.0 1 HDMI 2.0 HDMI 2.0
	• 2x HDMI 2.0
	<ul> <li>Connector 2 copies the output on connector 1.</li> </ul>

	<ul> <li>The connector supports the maximum resolution of 8192×1080@60Hz/4096×2160@60Hz。</li> </ul>
	- Custom resolutions:
	Max. width: 8192 pixels (8192×1146@60Hz)
	Max. height: 7680 pixels (1092×7680@60Hz)
	- Supports 8-bit or 10-bit RGB 4:4:4/YCbCr 4:4:4/YCbCr 4:2:2 output.
	- Supports 144Hz output.
	Status LEDs:     Ore The surface encoded and the second line
	<ul> <li>On: The output connector is connected normally.</li> <li>Off: The output connector is not connected.</li> </ul>
	- Off: The output connector is not connected.
	Specifications:
	• Weight: 500 g
	• Dimensions: 193 mm × 247.12 mm × 21.15 mm
	Power consumption: 21 W
H_16xRJ45+2xfiber sending card	QUT         2         4         6         8         10         12         14         16         OPT 2           OUT         1         3         5         7         9         11         13         15         OPT 1
	LED 4K sending card can load up to 10,400,000 pixels (max. width: 10,240 pixels, max. height: 10,240 pixels).
	This card occupies two slots.
	<ul> <li>16x RJ45 Gigabit Ethernet outputs</li> </ul>
	– Bit depth: 8-bit
	A single Ethernet port loads up to 650,000 pixels.
	– Bit depth: 10-bit
	A single Ethernet port loads up to 320,000 pixels.
	<ul> <li>Backup between Ethernet ports</li> </ul>
	<ul> <li>Supports 144Hz output.</li> </ul>
	• 2x OPT outputs
	<ul> <li>Support both SMF and MMF transmission.</li> </ul>
	<ul> <li>OPT 1 copies and outputs the data on Ethernet ports 1–8.</li> </ul>
	<ul> <li>OPT 2 copies and outputs the data on Ethernet ports 9–16.</li> </ul>
	<ul> <li>Supports 144Hz output.</li> </ul>
	Specifications:
	• Weight: 600 g
	<ul> <li>Dimensions: 193 mm × 247.12 mm × 41.25 mm</li> </ul>
	<ul> <li>Power consumption: 34.2 W</li> </ul>
	Note:
	For the optical module connected to the OPT port, you need to order or purchase
	separately.
H_20xRJ45 sending card	2         4         6         8         10         12         14         16         18         20           OUT         1         3         5         7         9         11         13         15         17         19
	LED 4K sending card can load up to 13,000,000 pixels (max. width: 10,752 pixels, max. height: 10,752 pixels).



	This card occupies two slots.					
	<ul> <li>20x RJ45 Gigabit Ethernet outputs</li> </ul>					
	- Bit depth: 8-bit					
	A single Ethernet port loads up to 650,000 pixels.					
	<ul> <li>Bit depth: 10-bit</li> <li>A single Ethernet port loads up to 320,000 pixels.</li> <li>Backup between Ethernet ports</li> </ul>					
	Supports 144Hz output.					
	Specifications:					
	• Weight: 600 g					
	• Dimensions: 193 mm × 247.12 mm × 41.25 mm					
	<ul> <li>Power consumption: 40.1 W</li> </ul>					
H_4xfiber sending card						
	4x 10G OPT ports					
	This card can load up to 20,800,000 pixels (max. width: 16,384 pixels, max. height: 16,384 pixels)					
	<ul> <li>Independent, copy and backup modes are supported.</li> </ul>					
	<ul> <li>SM and MM optical modules are both supported, with a transmission distance of up to 10 km.</li> </ul>					
	<ul> <li>Supports 8-bit and 10-bit outputs.</li> </ul>					
	Supports 144Hz output.					
	<ul> <li>The optical module supports SFP+ encapsulation. The supported module specifications include the followings:</li> </ul>					
	<ul> <li>10G SFP+ SR optical module</li> </ul>					
	<ul> <li>10G SFP+ LR optical module</li> </ul>					
	<b>Independent</b> Four OPT ports are all used for output and have the same loading capacity. The loading capacity of one port is equal to that of 8 Ethernet ports.					
	<b>Copy</b> OPT 1 and OPT 2 are used for main output. OPT 3 copies the output on OPT 1, while OPT 4 copies the output on OPT 2.					
	<b>Backup</b> OPT 1 and OPT 2 are used for main output. OPT 3 serves as the backup of OPT 1, while OPT 4 serves as the backup of OPT 2.					
	Specifications:					
	• Weight: 500 g					
	<ul> <li>Dimensions: 193 mm × 247.12 mm × 21.15 mm</li> </ul>					
	Power consumption: 39 W					
	Notes:					
	<ul> <li>Four 10G SFP+ LR optical modules are included with the card and are already installed into the OPT ports.</li> </ul>					
	<ul> <li>When the screen is loaded by the H_4xfiber sending card, the preset transition effect supports cut only.</li> </ul>					
	<ul> <li>When the screen is loaded by the H_4xfiber sending card, NovaLCT V5.4.4.6.CRM7401 is required for screen configurations.</li> </ul>					
H_4x3G-SDI output card	OUT 3G-SDI 200 3G-SDI 200 3G-SDI 3G-SDI 3G-SDI 400 3G-SDI 3G-SDI					
	4x 3G-SDI					

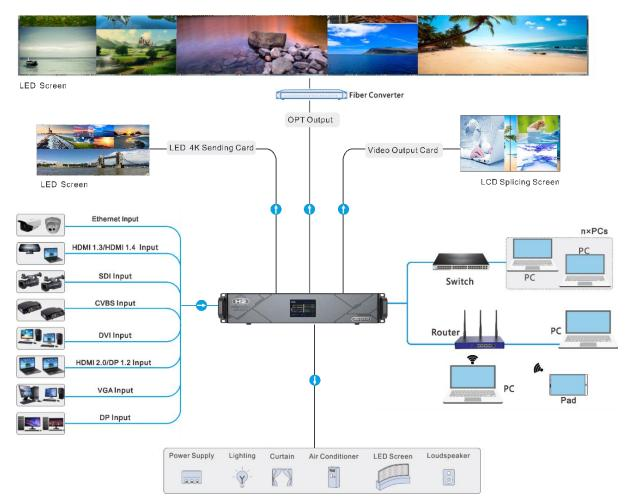


	Backward compatible with HD-SDI and SD-SDI output				
	• Each connector supports the maximum resolution of 1920×1080@60Hz.				
	• Supports 10-bit YCbCr 4:2:2 output.				
	Supports Level A format only.				
	<ul> <li>Supports the following standard output resolutions:</li> </ul>				
	– PAL: 720×576i@50Hz				
	– NTSC: 720×480i@59.94Hz				
	– 1920×1080i@50/59.94/60Hz				
	– 1280×720p@23.98/24/25/29.97/30/50/59.94/60Hz				
	– 1920×1080p@23.98/24/25/29.97/30/50/59.94/60Hz				
	Specifications:				
	• Weight: 500 g				
	• Dimensions: 193 mm × 247.12 mm × 21.15 mm				
	Power consumption: 24 W				
H_4xHDBaseT output card	OUT     1     2     1     3     1     4     1       HDBaseT     HDBaseT     HDBaseT     HDBaseT     HDBaseT     HDBaseT				
	4x RJ45 Gigabit Ethernet ports				
	Support for single link and dual link output modes, and accompanied audio				
	This card does not support the fade transition effect.				
	Single link output:				
	<ul> <li>Four connectors are all available for output.</li> </ul>				
	<ul> <li>Each connector supports the maximum resolution of 2048×1152@60Hz.</li> </ul>				
	<ul> <li>Custom resolution:</li> </ul>				
	Max. width: 2560 pixels (2560×983@60Hz)				
	Max. height: 2560 pixels (884×2560@60Hz)				
	<ul> <li>Supports 8-bit RGB 4:4:4/YCbCr 4:4:4/YCbCr 4:2:2 output.</li> </ul>				
	<ul> <li>Supports 10-bit YCbCr4:4:4 output.</li> </ul>				
	Dual link input:				
	<ul> <li>Connector 2 and 4 are available for output.</li> </ul>				
	Connector 1 copies the output on connector 2, and connector 3 copies the output on connector 4.				
	<ul> <li>Each connector supports the maximum resolution of 4096×2160@30Hz/3840×1080@60Hz.</li> </ul>				
	<ul> <li>Custom resolution:</li> </ul>				
	Max. width: 4096 pixels (4096×1130@60Hz)				
	Max. height: 4096 pixels (1014×4096@60Hz)				
	<ul> <li>Supports 8-bit RGB 4:4:4/YCbCr 4:4:4/YCbCr 4:2:2 output.</li> </ul>				
	<ul> <li>Supports 10-bit YCbCr4:4:4 output.</li> </ul>				
	Status LEDs:				
	<ul> <li>Green (on), yellow (flashing): The backend device is connected via the Ethernet cable.</li> </ul>				
	<ul> <li>Green (off), yellow (off): The backend device or Ethernet cable is not connected.</li> </ul>				
	Specifications:				
	• Weight: 500 g				
	<ul> <li>Weight: 500 g</li> <li>Dimensions: 193 mm × 247.12 mm × 21.15 mm</li> </ul>				
	Power consumption: 32 W				

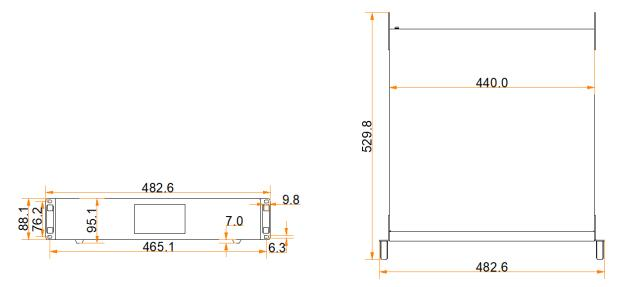


	MVR			
H_2xRJ45+1xHDMI1.3 preview card				
	<ul> <li>2x RJ45 Gigabit Ethernet outputs</li> </ul>			
	Connect to the network for monitoring the inputs and outputs.			
	• 1x HDMI 1.3			
	Connect to a monitor for displaying the monitoring information.			
	Specifications:			
	• Weight: 500 g			
	• Dimensions: 193 mm × 247.12 mm × 21.15 mm			
	Power consumption: 19.5 W			
H_Control Card				
	OOP ETHERNET USB1 USB2 IN COOM OUT			
GENLOCK	Supports bi-level and tri-level.			
	<ul> <li>IN: Accept the Genlock signal.</li> </ul>			
	LOOP: Loop the Genlock signal.			
ETHERNET	A Gigabit Ethernet port			
	Connect to the control PC for communication.			
	Connect to the router, switch or PC.			
	For Web control and NovaLCT screen configuration			
USB 1 & USB 2	2x USB 2.0			
	Update the device program.			
	<ul> <li>Import or export the device configuration parameters.</li> </ul>			
	Note:			
	The USB connectors cannot provide power for the connected devices.			
СОМ	A serial port that adopts RS232 serial protocol			
	Support for central control system			
	• IN: Accept the signal from the central control system.			
	• OUT: Loop the signal.			
	Note:			
	The COM port cannot be connected to the network (router or switch) or LED cabinet (receiving card).			
Power switch	• – / <b>ON</b> : Power on the device.			
	• <b>O</b> / <b>OFF</b> : Power off the device.			
Specifications	• Weight: 500 g			
	• Dimensions: 193 mm × 247.12 mm × 21.15 mm			
1	Power consumption: 6.2 W			

# **Applications**



**Dimensions** 



Tolerance: ±0.3 Unit: mm



# **Specifications**

Model		H2		
Rack Unit		2U		
Max. Input Cards		4		
Max. Input Char	nels	16		
Max. Output Ca	rds	2		
Max. Output Channels		8		
Max. Loading Capacity	H_16xRJ45+2xfiber sending card	20.8 million pixels		
	H_20xRJ45 sending card	26 million pixels		
	H_4xfiber sending card	41.6 million pixels		
Max. Layers		32		
Electrical	Power connector	100–240V~, 50/60Hz, 4.0A		
Specifications	Power consumption	210 W		
Operating	Temperature	0°C to 45°C		
Environment	Humidity	0% RH to 80% RH, non-condensing		
Storage	Temperature	–10°C to +60°C		
Environment	Humidity	0% RH to 95% RH, non-condensing		
	Dimensions	482.6 mm × 529.8 mm × 88.1 mm		
Physical Specifications	Net weight	11 kg (chassis)		
•	Gross weight	12.2 kg (chassis)		
Noise Level ( typical at 25°C /77°F)		< 45 dB (A)		
	Packing box	660 mm × 570 mm × 210 mm		
Packing Information	Accessories	1x Power cord 1x RJ45 Ethernet cable 1x Grounding cable 1x HDMI cable 1x Quick Start Guide 1x Certificate of Approval 1x Safety Manual		



1x Custom Letter

# **Video Source Features**

Input Connector	Color Depth		Max. Input Resolution
HDMI 2.0	8-bit	RGB 4:4:4	4096×2160@60Hz
		YCbCr 4:4:4	8192×1080@60Hz
		YCbCr 4:2:2	
		YCbCr 4:2:0	4096×2160@60Hz
	10-bit	RGB 4:4:4	4096×2160@30Hz
		YCbCr 4:4:4	4096×1080@60Hz
		YCbCr 4:2:2	4096×2160@60Hz
		YCbCr 4:2:0	_
	12-bit	RGB 4:4:4	4096×2160@30Hz
		YCbCr 4:4:4	4096×1080@60Hz
		YCbCr 4:2:2	4096×2160@60Hz
		YCbCr 4:2:0	_
DP 1.2	8-bit	RGB 4:4:4	4096×2160@60Hz 8192×1080@60Hz
		YCbCr 4:4:4	
		YCbCr 4:2:2	_
		YCbCr 4:2:0	Not supported
	10-bit	RGB 4:4:4	4096×2160@30Hz
		YCbCr 4:4:4	4096×1080@60Hz
		YCbCr 4:2:2	4096×2160@60Hz
		YCbCr 4:2:0	Not supported
	12-bit	RGB 4:4:4	4096×2160@30Hz 4096×1080@60Hz
		YCbCr 4:4:4	
		YCbCr 4:2:2	4096×2160@60Hz
		YCbCr 4:2:0	Not supported
HDMI 1.4	8-bit	RGB 4:4:4	4096×1080@60Hz
DP 1.1		YCbCr 4:4:4	
		YCbCr 4:2:2	



Input Connector	Color Depth		Max. Input Resolution
		YCbCr 4:2:0	Not supported
	10-bit	RGB 4:4:4	2048×1152@60Hz
		YCbCr 4:4:4	
		YCbCr 4:2:2	4096×1080@60Hz
		YCbCr 4:2:0	Not supported
	12-bit	RGB 4:4:4	2048×1152@60Hz
		YCbCr 4:4:4	
		YCbCr 4:2:2	4096×1080@60Hz
		YCbCr 4:2:0	Not supported
HDMI 1.3	8-bit	RGB 4:4:4	2048×1152@60Hz
		YCbCr 4:4:4	
		YCbCr 4:2:2	
		YCbCr 4:2:0	Not supported
	10-bit	RGB 4:4:4	2048×1152@60Hz
		YCbCr 4:4:4	
		YCbCr 4:2:2	
		YCbCr 4:2:0	Not supported
	12-bit	RGB 4:4:4	2048×1152@60Hz
		YCbCr 4:4:4	
		YCbCr 4:2:2	
		YCbCr 4:2:0	Not supported
SL-DVI	8-bit	RGB 4:4:4	2048×1152@60Hz
DL-DVI	8-bit	RGB 4:4:4	3840×1080@60Hz
VGA	-	RGB 4:4:4	1920×1080@60Hz
CVBS			
3G-SDI	<ul> <li>Supports up to 1920×1080@60Hz video inputs.</li> <li>Input resolution and bit depth settings are not allowed.</li> <li>Supports ST-424 (3G) and ST-292 (HD).</li> </ul>		
12G-SDI	<ul> <li>Supports up to 4096x2160@60Hz video inputs.</li> <li>Input resolution and bit depth settings are not allowed.</li> <li>Supports ST-2082-1 (12G), ST-2081-1 (6G), ST-424 (3G) and ST-292 (HD).</li> </ul>		



## **Notes and Cautions**

#### **Notes For Battery**

- The battery is not intended to be replaced.
- Disposal of a battery into fire or a hot oven, or mechanically crushing or cutting of a battery can result in an explosion.
- Leaving a battery in an extremely high temperature surrounding environment can result in an explosion or the leakage of flammable liquid or gas.
- A battery subjected to extremely low air pressure may result in an explosion or the leakage of flammable liquid or gas.

#### **Notes for Installation**

When the product needs to be installed on the rack, 8 screws at least M5\*8 should be used to fix it. The rack for installation shall bear at least four times the total weight of the mounted equipment.

- A. Elevated Operating Ambient If installed in a closed or multi-unit rack assembly, the operating ambient temperature of the rack environment may be greater than room ambient. Therefore, consideration should be given to installing the equipment in an environment compatible with the maximum ambient temperature (Tma) specified by the manufacturer.
- B. Reduced Air Flow Installation of the equipment in a rack should be such that the amount of air flow required for safe operation of the equipment is not compromised.
- C. Mechanical Loading Mounting of the equipment in the rack should be such that a hazardous condition is not achieved due to uneven mechanical loading.
- D. Circuit Overloading Consideration should be given to the connection of the equipment to the supply circuit and the effect that overloading of the circuits might have on overcurrent protection and supply wiring.
   Appropriate consideration of equipment nameplate ratings should be used when addressing this concern.
- E. Reliable Earthing Reliable earthing of rack-mounted equipment should be maintained. Particular attention should be given to supply connections other than direct connections to the branch circuit (e.g. use of power strips).

#### **FCC Caution**

Any changes or modifications not expressly approved by the party responsible for compliance could void the user's authority to operate the equipment.

This device complies with part 15 of the FCC Rules. Operation is subject to the following two conditions: (1) This device may not cause harmful interference, and (2) this device must accept any interference received, including interference that may cause undesired operation.

Note: This equipment has been tested and found to comply with the limits for a Class A digital device, pursuant to part 15 of the FCC Rules. These limits are designed to provide reasonable protection against harmful interference when the equipment is operated in a commercial environment. This equipment generates, uses, and can radiate radio frequency energy and, if not installed and used in accordance with the instruction manual, may cause harmful interference to radio communications. Operation of this equipment in a residential area is likely to cause harmful interference in which case the user will be required to correct the interference at his own expense.



#### Others

- This is Class A product. In a domestic environment, this product may cause radio interference in which case the user may be required to take adequate measures.
- Please read the specifications thoroughly and use the product in accordance with the requirements. If you have any questions about the specifications, please contact us immediately. If you use the product improperly, not following the requirements, or for illegal purposes, you shall be solely responsible for any consequences arising therefrom.



#### Copyright © 2024 Xi'an NovaStar Tech Co., Ltd. All Rights Reserved.

No part of this document may be copied, reproduced, extracted or transmitted in any form or by any means without the prior written consent of Xi'an NovaStar Tech Co., Ltd.

#### Trademark

NOVASTAR is a trademark of Xi'an NovaStar Tech Co., Ltd.

#### Statement

Thank you for choosing NovaStar's product. This document is intended to help you understand and use the product. For accuracy and reliability, NovaStar may make improvements and/or changes to this document at any time and without notice. If you experience any problems in use or have any suggestions, please contact us via the contact information given in this document. We will do our best to solve any issues, as well as evaluate and implement any suggestions.

Official website www.novastar.tech

Technical support support@novastar.tech