


TU15 Pro LED Playback Control Processor



Specifications

Document Version	Release Date	Description
V1.1.0	2023-08-11	Updated the output description.
V1.0.1	2023-06-19	Added a dimensions diagram of the device with antennas and hanging brackets installed.
V1.0.0	2023-04-07	First release

Change History

Introduction

The TU15 Pro is a playback control processor specially designed by Xi'an NovaStar Tech Co., Ltd. (hereinafter referred to as NovaStar) for indoor LED screens. It integrates the Android system and sending card functions into one unit, and allows third-party apps to run on it, featuring powerful interaction and playback control capabilities.

The TU15 Pro supports wireless screen mirroring from Windows, macOS, iOS and Android terminals. For a standard 1080p video, the mirroring transmission is at up to 60 fps with a system latency of less than or equal to 80 ms at 8 meters. For different application scenarios, it provides 4 modes to let the document presentation, video playback and remote meetings have the optimal display effect.

The TU15 Pro has no requirements of redesigning or changing the screen structure and can be hung on the wall or placed on a surface, allowing for quick environment setup and use. It can be widely used in corporate exhibition halls, government and corporate educational halls, hotel lobbies, telemedicine consultation and other LED single-screen application scenarios.

Certifications

CE, FCC, IC, SRRC

If the product does not have the relevant certifications required by the countries or regions where it is to be sold, please contact NovaStar to confirm or address the problem. Otherwise, the customer shall be responsible for the legal risks caused or NovaStar has the right to claim compensation.

Features

Inputs and Outputs

- 2x HDMI 1.3 inputs
- 3x USB 2.0 inputs for multimedia playback and function extension
- 4x Ethernet outputs, capacity up to 2.6 million pixels
- 2x audio outputs
 - 1x SPDIF digital audio output
 - 1x 3.5-mm audio output

System Functions

- Android 11 based desktop UI system, supporting third-party apps
- Wireless screen mirroring from multiple platforms

Mirror from Windows, macOS, iOS and Android terminals.

- Working with terminal app to control wireless screen mirroring
 - Mirror control: The speaker can reversely control the LED screen via the terminal.

- Output image scaling
 - Width range: 64 to 4096 pixels
 - Height range: 64 to 1920 pixels
 - Total device load capacity ≤ 2.6 million pixels
 - Wireless snapshot: Take snapshots wirelessly via the terminal at any time to record the meeting details.
 - Wireless speech: The participants speak directly via the terminal microphone and the voice is transmitted wirelessly to the sound system of the LED display.



- Playback control via different terminals
 - Intelligent control via mobile app: Install ViPlex Handy on your smartphone for program editing and publishing and screen control.
 - Convenient playback control via remote:
 Perform playback control of local programs and simple program editing on the screen.
 - USB playback: Plug and play or copy and play. Support decoding of 4K HD videos in the HEVC, H.265, H.264 and other industrystandard coding formats.
- Dual Wi-Fi modes

Allow for Wi-Fi and wireless hotspot connections at the same time.

Device Controls

- Gigabit Ethernet control port with TCP/IP protocol support
- Low-power (less than 0.5 W) mode during standby, and wakeup from standby via Infrared remote
- A relays can be connected for convenient power management of LED screen
- Compatible with the peripherals commonly used in a meeting, such as camera, sound system and laser pointer

Appearance

Front Panel

Image quality enhancement

Improve the display effect from the three dimensions of image contrast, detail and color. So that the overall sense of image gradation is richer and more delicate; the edge details are clear and sharp; the color is bright and vivid.

Effect adjustment

Provide the standard, soft, theater and meeting scenario modes, and allow you to adjust the brightness, saturation, contrast, etc.

- Eye comfort mode
- Screen drawing and commenting
- Intelligent control via mobile app Install VNNOX Care on your smartphone for convenient screen configuration and device status monitoring.
- Bluetooth 5.1

Can connect to the Bluetooth voice remote, Bluetooth mouse, Bluetooth keyboard, Bluetooth sound system and other common peripherals.

	 TU15 Pro NOVA) STAR
Ū	

Name	Description	
Power indicator (on the standby button)	Solid white: The power supply is normal.Off: The power is not supplied, or the power supply is abnormal.	
Status LED	Solid green: The device is running normally.Off: The device is not running.	
Standby button	Press the button to power on or power off the device.Hold down the button to restart the device.	
USB 2.0	Support a mouse, keyboard, USB drive and other common USB devices. Supported image formats: *.jpg, *.bmp, *.png Supported video formats: *.avi, *.mpg, *.vob, *.mov, *.mkv, *.rmvb, *.mp4, *.ts, *.flv 	



• Support FAT32 and NTFS file systems. Do not support exFAT or FAT16 file system.

Rear Panel

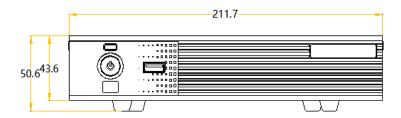
1 2 O WIFI-AP WIFI-AP	WIFI-STA SENSOR		2	3	4			
		1 2 USB 2.0	USB 2.0	1 HDMI IN	2 HDMI IN	HDMI OUT	SPDIF	AUDIO 12V 3A

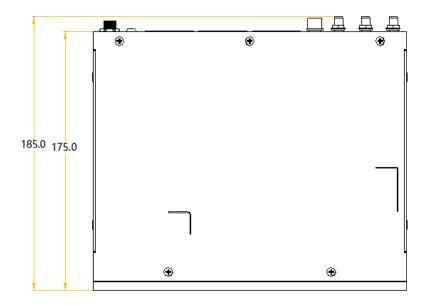
Туре	Connector	Description		
Input	HDMI IN 1–2	 2x HDMI 1.3 (Type A) Max resolution: 2048×1152@60Hz Min resolution: 800×600@60Hz Custom resolutions supported Width range: 800–3840 pixels (Forced) Height range: 600–3840 pixels (Forced) Supported frame rates: 30 Hz, 50 Hz, 60 Hz Do NOT support interlaced signal input. HDCP 1.4 compliant, backwards compatible 		
	USB 2.0 1–2	 2x USB 2.0 to support a mouse, keyboard, USB drive and other common USB devices Supported image formats: *.jpg, *.bmp, *.png Supported video formats: *.avi, *.mpg, *.vob, *.mov, *.mkv, *.rmvb, *.mp4, *.ts, *.flv Supported file systems: FAT32, NTFS; not supported: exFAT, FAT16 		
Output	1–4	4x RJ45 (1Gps) When scaling function enabled: load capacity up to 2.6 million pixels (max width: 4096 pixels; max height: 1920 pixels)		
	HDMI OUT	Support output of standard 1080p videos.		
	AUDIO	3.5-mm audio connector		
	SPDIF	For digital fiber optic audio output		
Control	ETHERNET	Connect to external network or to the NovaLCT software on the control PC.		
	SENSOR	1x sensor connector to connect to the light sensor		
	Phoenix connector (4 pins)	 1x RS232 central control connector (4 pins) to connect to the central control device Baud rate: 115200 bps Data bits: 8; stop bits: 1; no parity bit; no flow control 		
	Phoenix connector (6 pins)	 1x IR IN (Reserved) 1x IR OUT (Reserved) 1x I/O (Reserved) 1x RELAY Connect to a relay to control the switch on and off of the connected device. 		

	 Voltage: 30 V DC; max current: 3 A 		
		• 1x GND	
		A grounding connector	
Antenna	Wi-Fi AP 1–2	Specifications: 2T2R. Connect to the Wi-Fi antenna and Bluetooth antenna.	
	Wi-Fi STA	Specifications: 1T1R. Connect to the Wi-Fi antenna	
Power	DC 12 V ± 10%		

Dimensions

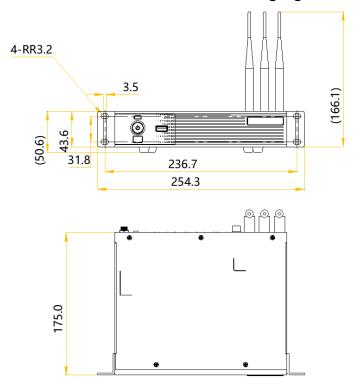
TU15 Pro

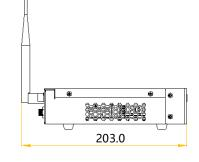




Tolerance: ±0.3 Unit: mm

TU15 Pro with Antennas and Hanging Brackets Installed






Tolerance: ±0.3 Unit: mm

Applications

LED Screen



🖹 Note

The TU15 Pro product package in this diagram is described in the packing list in the specifications table.

The mirroring dongle (Type-C connector: TB1304) is not included in the TU15 Pro product package. Customers can place another order to purchase it. When using the TB1304 mirroring dongle, users need to use a Type-C to USB adapter to connect the product for pairing.



Electrical Specifications	Input voltage	DC 12V 3A, Negative Outside Positive Inside (power adapter input)		
	Rated power consumption	21 W		
Storage	RAM	4 GB		
Space	Internal storage	32 GB		
Operating	Temperature	-20°C to +60°C		
Environment	Humidity	0% RH to 80% RH, non-condensing		
Storage	Temperature	-40°C to +80°C		
Environment	Humidity	0% RH to 95% RH, non-condensing		
Physical	Dimensions	211.7 mm × 185.0 mm × 50.6 mm		
Specifications	Net weight	1.12 kg		
	Gross weight	2.9 kg		
		Note: It is the total weight of the product, accessories, and packing materials packed according to the packing specifications.		
Packing	Dimensions (L×W×H)	387 mm × 359 mm × 173 mm		
Information	List	• 1x TU15 Pro		
		• 1x Power adapter		
		1x Bluetooth voice remote		
		• 1x Ethernet cable		
		• 1x HDMI cable		
		• 3x Antennas		
		 2x Hanging brackets 		
		 1x Certificate of Approval 		

Specifications

The current and power consumption may vary depending on the product settings, usage environment and measuring status.

Notes and Cautions

Notes for Battery

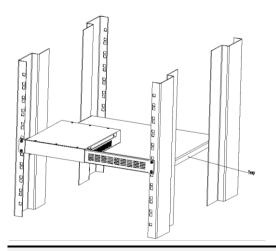
- The battery is not intended to be replaced.
- Disposal of a battery into fire or a hot oven, or mechanically crushing or cutting of a battery can result in an explosion.
- Leaving a battery in an extremely high temperature surrounding environment can result in an explosion or the leakage of flammable liquid or gas.
- A battery subjected to extremely low air pressure may result in an explosion or the leakage of flammable liquid or gas.

Notes for Installation

Installation scenario 1:

When the product needs to be installed on the rack, 4 screws at least M5*12 should be used to fix it. The rack for installation shall bear at least 5kg weight.





The connecting piece is not included in the TU15 Pro product package. It needs to be purchased separately.

Installation scenario 2:

When the product needs to be hung on the wall, 2 screws at least M4*12 with an installation distance of 83mm should be used to fix it. The screws shall bear at least 10kg weight.

Other Notes and Cautions:

- Elevated Operating Ambient If installed in a closed or multi-unit rack assembly, the operating ambient temperature of the rack environment may be greater than room ambient. Therefore, consideration should be given to installing the equipment in an environment compatible with the maximum ambient temperature (Tma) specified by the manufacturer.
- Reduced Air Flow Installation of the equipment in a rack should be such that the amount of air flow required for safe operation of the equipment is not compromised.
- Mechanical Loading Mounting of the equipment in the rack should be such that a hazardous condition is not achieved due to uneven mechanical loading.
- Circuit Overloading Consideration should be given to the connection of the equipment to the supply circuit and the effect that overloading of the circuits might have on overcurrent protection and supply wiring. Appropriate consideration of equipment nameplate ratings should be used when addressing this concern.
- Reliable Earthing Reliable earthing of rack-mounted equipment should be maintained. Particular attention should be given to supply connections other than direct connections to the branch circuit (e.g. use of power strips).

FCC Caution

Any changes or modifications not expressly approved by the party responsible for compliance could void the user's authority to operate the equipment.

This device complies with part 15 of the FCC Rules. Operation is subject to the following two conditions: (1) This device may not cause harmful interference, and (2) this device must accept any interference received, including interference that may cause undesired operation.

Note: This equipment has been tested and found to comply with the limits for a Class A digital device, pursuant to part 15 of the FCC Rules. These limits are designed to provide reasonable protection against harmful interference when the equipment is operated in a commercial environment. This equipment generates, uses, and can radiate radio frequency energy and, if not installed and used in accordance with the instruction manual, may cause harmful interference to radio communications. Operation of this equipment in a residential area is likely to cause harmful interference in which case the user will be required to correct the interference at his own expense.

Radiation Exposure Statement

This equipment complies with FCC radiation exposure limits set forth for an uncontrolled environment. This equipment should be installed and operated with minimum distance 20cm between the radiator and your body.

This transmitter must not be co-located or operating in conjunction with any other antenna or transmitter.



IC Statement

This device contains licence-exempt transmitter(s)/receiver(s) that comply with Innovation, Science and Economic Development Canada's licence-exempt RSS(s). Operation is subject to the following two conditions: (1) This device may not cause interference. (2) This device must accept any interference, including interference that may cause undesired operation of the device.

L'émetteur/récepteur exempt de licence contenu dans le présent appareil est conforme aux CNR d'Innovation, Sciences et Développement économique Canada applicables aux appareils radio exempts de licence. L'exploitation est autorisée aux deux conditions suivantes : 1) L'appareil ne doit pas produire de brouillage; 2) L'appareil doit accepter tout brouillage radioélectrique subi, même si le brouillage est susceptible d'en compromettre le fonctionnement.

This equipment complies with Industry Canada radiation exposure limits set forth for an uncontrolled environment.

Cet équipement est conforme à l'exposition aux rayonnements Industry Canada limites établies pour un environnement non contrôlé.

Radiation Exposure Statement

This equipment complies with Canada radiation exposure limits set forth for an uncontrolled environment. This equipment should be installed and operated with minimum distance 20cm between the radiator & your body. Cetéquipementestconforme Canada limitesd'exposition aux radiations dans un environnement non contrôlé. Cetéquipementdoitêtreinstallé et utilisé à distance minimum de 20cm entre le radiateur et votre corps.

Others

This is Class A product. In a domestic environment, this product may cause radio interference in which case the user may be required to take adequate measures.

Copyright © 2023 Xi'an NovaStar Tech Co., Ltd. All Rights Reserved.

No part of this document may be copied, reproduced, extracted or transmitted in any form or by any means without the prior written consent of Xi'an NovaStar Tech Co., Ltd.

Trademark

NOVA STAR is a trademark of Xi'an NovaStar Tech Co., Ltd.

Statement

Thank you for choosing NovaStar's product. This document is intended to help you understand and use the product. For accuracy and reliability, NovaStar may make improvements and/or changes to this document at any time and without notice. If you experience any problems in use or have any suggestions, please contact us via the contact information given in this document. We will do our best to solve any issues, as well as evaluate and implement any suggestions.

Official website www.novastar.tech

Technical support support@novastar.tech