

# MSD300

## **Sending Card**



**Specifications** 

#### **Change History**

Document Version	Release Date	Description	
V2.4.1	2023-07-23	Updated the product appearance diagram.	
V2.4.0	2022-03-21	<ul> <li>Updated the product appearance diagram.</li> <li>Added the certifications description.</li> </ul>	
V2.3.0	2020-09-02	Added the hot backup verification function.	
		Optimized the device cascading solution. Up to 20 devices can be cascaded.	
		Fixed the problem that the displayed resolution becomes 0x0 occasionally.	
		<ul> <li>Fixed the problem that the pre-stored image flashes when no input source is available.</li> </ul>	
		The default screen configuration information becomes 128×128 after factory reset.	
		Changed the default resolution after initialization to 1080p.	
		Updated the product appearance diagram.	
V2.2.1	2019-10-31	Optimized the dimensions diagram.	
V2.2.0	2019-03-13	<ul><li>Updated the document style.</li><li>Optimized the document content.</li></ul>	

#### Introduction

The MSD300 is a sending card developed by NovaStar. It supports 1x DVI input, 1x audio input, and 2x Ethernet outputs. A single MSD300 supports input resolutions up to 1920×1200@60Hz.

The MSD300 communicates with PC via type-B USB port. Multiple MSD300 units can be cascaded via UART port.

As a highly cost-effective sending card, the MSD300 can be mainly used in the rental and fixed installation applications, such as concerts, live events, security monitoring centers, Olympic Games and various sports centers.

#### **Certifications**

EMC, RoHS, PFoS, FCC

If the product does not have the relevant certifications required by the countries or regions where it is to be sold, please contact NovaStar to confirm or address the problem. Otherwise, the customer shall be responsible for the legal risks caused or NovaStar has the right to claim compensation.


#### **Features**

- 2 types of input connectors
  - 1x SL-DVI
  - 1x AUDIO
- 2x Gigabit Ethernet outputs
- 1x light sensor connector
- 1x type-B USB control port
- 2x UART control ports

- They are used for device cascading. Up to 20 devices can be cascaded.
- Pixel level brightness and chroma calibration

Work with NovaStar's high-precision calibration system to calibrate the brightness and chroma of each pixel, effectively removing brightness differences and chroma differences, and enabling high brightness consistency and chroma consistency.

## **Appearance**

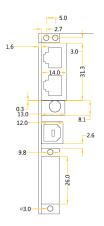


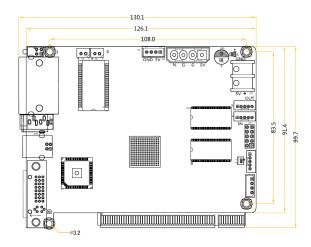
All product pictures shown in this document are for illustration purpose only. Actual product may vary.

Indicator	Status	Description	
RUN (Green)	Slow flashing (flashing once in 2s)	No video input is available.	
	Normal flashing (flashing 4 times in 1s)	The video input is available.	
	Fast flashing (flashing 30 times in 1s)	The screen is displaying the startup image.	
	Breathing	The Ethernet port redundancy has taken effect.	
STA	Always on	The power supply is normal.	
(Red)	Off	The power is not supplied, or the power supply is abnormal.	
Connector Type	Connector Name	Description	
Input	DVI	1x SL-DVI input connector	
		Resolutions up to 1920×1200@60Hz	
		Custom resolutions supported	
		Maximum width: 3840 (3840×600@60Hz)	
		Maximum height: 3840 (548x3840@60Hz)	
		DOES NOT support interlaced signal input.	
	AUDIO	Audio input connector	
Output	2x RJ45	2x RJ45 Gigabit Ethernet ports	
		Capacity per port up to 650,000 pixels	
		Redundancy between Ethernet ports supported	
Functionality	LIGHT SENSOR	Connect to a light sensor to monitor ambient brightness to allow for automatic screen brightness adjustment.	

Control	USB	Type-B USB 2.0 port to connect to PC	
	UART IN/OUT	Input and output ports to cascade devices.  Up to 20 devices can be cascaded.	
Power	DC 3.3 V to 5.5 V		

### **Dimensions**





Tolerance: ±0.3 Unit: mm

## **Specifications**

Electrical Specifications	Input voltage	DC 3.3 V to 5.5 V	
Specimental one	Rated current	0.6 A	
	Rated power consumption	3 W	
Operating Environment	Temperature	-20°C to +75°C	
	Humidity	10% RH to 90% RH, non-condensing	
Physical Specifications	Dimensions	130.1 mm × 99.7 mm × 14.0 mm	
	Net weight	104.3 g  Note: It is the weight of a single card only.	
Packing Information	Cardboard box	335 mm × 190 mm × 62 mm Accessories: 1x USB cable, 1x DVI cable	
	Packing box	400 mm × 365 mm × 355 mm	

The amount of power consumption may vary depending on various factors such as product settings, usage, and environment.

#### **Video Source Features**

Input Connector	Features				
	Bit Depth	Sampling Format	Max Input Resolution		
Single-link DVI	8bit	RGB 4:4:4	1920×1200@60Hz		

www.novastar.tech PAGE

#### **FCC Caution**

Any Changes or modifications not expressly approved by the party responsible for compliance could void the user's authority to operate the equipment.

This device complies with part 15 of the FCC Rules. Operation is subject to the following two conditions: (1) This device may not cause harmful interference, and (2) this device must accept any interference received, including interference that may cause undesired operation.

Note: This equipment has been tested and found to comply with the limits for a Class A digital device, pursuant to part 15 of the FCC Rules. These limits are designed to provide reasonable protection against harmful interference when the equipment is operated in a commercial environment. This equipment generates, uses, and can radiate radio frequency energy and, if not installed and used in accordance with the instruction manual, may cause harmful interference to radio communications. Operation of this equipment in a residential area is likely to cause harmful interference in which case the user will be required to correct the interference at his own expense.

PAGE

#### Copyright © 2023 Xi'an NovaStar Tech Co., Ltd. All Rights Reserved.

No part of this document may be copied, reproduced, extracted or transmitted in any form or by any means without the prior written consent of Xi'an NovaStar Tech Co., Ltd.

#### **Trademark**

NOVA STAR is a trademark of Xi'an NovaStar Tech Co., Ltd.

#### Statement

Thank you for choosing NovaStar's product. This document is intended to help you understand and use the product. For accuracy and reliability, NovaStar may make improvements and/or changes to this document at any time and without notice. If you experience any problems in use or have any suggestions, please contact us via the contact information given in this document. We will do our best to solve any issues, as well as evaluate and implement any suggestions.

Official website
www.novastar.tech
Technical support
support@novastar.tech