


MFN300-B

Multifunction Box

V2.0.1



Specifications

Change History

Document Version	Release Date	Description	
V2.0.1	2020-07-01	Added pin definition of the sensor port.	
		Optimized the document style.	
		Optimized some sentences.	
		Optimized the appearance diagram.	
		Optimized the dimensions diagram style.	

Introduction

The MFN300-B is a multifunction box with various functions, such as power switch control, sensor connection, and audio output.

Features

- RS232 serial port or Gigabit Ethernet port communication
- Connected via Ethernet port before the first receiving card, or after the last receiving card
- Timer function, able to replace a timer and delayer
- Temperature detection of the power distribution box
- 8x Channels of power switch control
- 2x Sensor ports to connect light sensors for automatic brightness adjustment, or connect other peripherals, such as temperature sensors
- 1x Audio output port

Appearance



All product pictures shown in this document are for illustration purpose only. Actual product may vary.

The sensor port uses the RS485 protocol for communication. Its pins are defined in Table 1-1.

www.novastar.tech



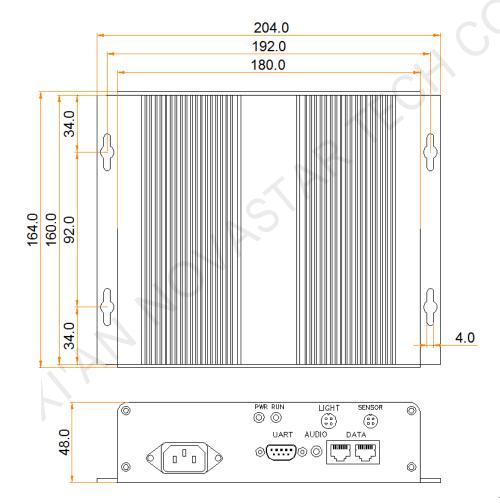
Table 1-1 Pin definition of the sensor port

Pin	Pin1	Pin2	Pin3	Pin4
Definition	VDD5.0	GND	RS485 A0	RS485 B0

Indicators

Indicator	Color	Status	Description
PWR	Red	Always on	The power supply is normal.
RUN	Green	Flashing once every 1s	The multifunction card is functioning normally, and Ethernet cable connection is normal.
		Flashing once every 2s	Ethernet cable connection is abnormal.

Dimensions



Tolerance: ±0.1 Unit: mm


Connections

• Connect the MFN300-B to the computer directly via serial cable.

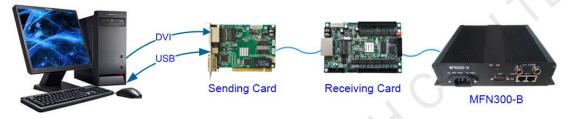
www.novastar.tech PAGE



• Connect the MFN300-B between the first receiving card and the sending card (or independent controller).



Connect the MFN300-B after the last receiving card.



Specifications

Electrical Specifications	Input voltage	AC 100V-240V, 50/60 Hz	
	Rated current	0.05 A	
	Maximum power consumption	5 W	
Operating Environment	Temperature	-20°C to +75°C	
	Humidity	0% RH to 90% RH, non-condensing	
Physical Specifications	Dimensions	204.0 mm × 164.0 mm × 48.0 mm	
	Net weight	1154.6 g	
Power Switch Control	Rated voltage	AC 250 V / DC 30 V	
	Rated current	3 A	
Certifications	FCC, IC		

The amount of current and power consumption may vary depending on factors such as product settings, usage, and environment.

FCC Caution

Any Changes or modifications not expressly approved by the party responsible for compliance could void the user's authority to operate the equipment.

This device complies with part 15 of the FCC Rules. Operation is subject to the following two conditions: (1) This device may not cause harmful interference, and (2) this device must accept any interference received, including interference that may cause undesired operation.

Note: This equipment has been tested and found to comply with the limits for a Class A digital device, pursuant to part 15 of the FCC Rules. These limits are designed to provide reasonable protection against harmful interference when the equipment is operated in a commercial environment. This equipment generates, uses, and can radiate radio frequency energy and, if not installed and used in accordance with the instruction manual, may cause harmful interference to radio communications. Operation of this equipment in a residential area is likely to cause harmful interference in which case the user will be required to correct the interference at his own expense.

www.novastar.tech PAGE

Copyright © 2020 Xi'an NovaStar Tech Co., Ltd. All Rights Reserved.

No part of this document may be copied, reproduced, extracted or transmitted in any form or by any means without the prior written consent of Xi'an NovaStar Tech Co., Ltd.

Trademark

NOVA) 5TAR is a trademark of Xi'an NovaStar Tech Co., Ltd.

Statement

Thank you for choosing NovaStar's product. This document is intended to help you understand and use the product. For accuracy and reliability, NovaStar may make improvements and/or changes to this document at any time and without notice. If you experience any problems in use or have any suggestions, please contact us via the contact information given in this document. We will do our best to solve any issues, as well as evaluate and implement any suggestions.

Official website www.novastar.tech

|Technical support |support@novastar.tech